Business Leaders Survey

Covering service firms in New York, northern New Jersey, and southwestern Connecticut

The Federal Reserve Bank of New York's December 2015 Business Leaders Survey indicates that activity in the region's service sector stabilized after declining last month. The survey's headline business activity index rose seven points to 2.0, an indication that activity was essentially flat. The business climate index remained negative at -12.7, signaling that, on balance, respondents continued to view the business climate as worse than normal. The employment index edged up to 6.9, pointing to modest growth in employment, and the wages index was little changed at 26.0, suggesting that the pace of wage increases remained steady. The prices paid index climbed roughly four points to 42.2 and the prices received index increased nearly eight points to 9.0, indicating that the pace of both input and selling price increases picked up this month. Indexes assessing the six-month

outlook suggested that firms were somewhat less optimistic about future business conditions, although employment growth is expected to pick up in the months ahead.

Business Activity Steady

After declining last month, business activity stabilized in the region's service sector, according to the December survey. The survey's headline business activity index rose seven points to 2.0, suggesting that activity was essentially flat. This month, 30 percent of respondents reported that conditions improved, while 28 percent reported that conditions worsened. The business climate index edged up two points to -12.7, indicating that, on balance, firms continued to view the business climate as worse than normal, but to a lesser extent than last month.

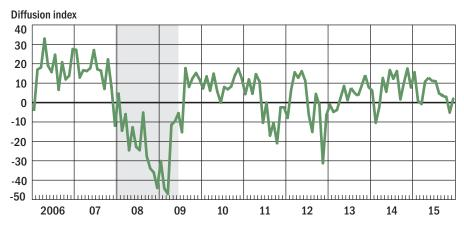
Modest Employment Growth

The employment index edged up two points to 6.9, signaling that employment continued to grow at a modest pace. The wages index was little changed at 26.0, an indication that wages grew at about the same rate as last month. The prices paid index rose roughly four points to 42.2 and the prices received index increased nearly eight points to 9.0, indicating that the pace of both input and selling price increases picked up. The capital spending index edged down three points to 7.6, pointing to modest growth in capital spending.

Employment Growth Expected to Pick Up

Indexes assessing the six-month outlook suggested that firms were somewhat less optimistic about future business conditions than last month. The index for expected business activity fell five points to 20.7, while the index for future business climate rose three points to 12.0. The index for expected employment increased nine points to 23.8, suggesting that employment growth is expected to pick up. The index for expected wages was little changed at 50.3, indicating that fairly solid wage growth is expected in the months ahead. ■

Business Activity

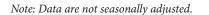


Note: The shaded area indicates a period designated a recession by the National Bureau of Economic Research.

Current Indicators

Change from Preceding Month

Business Activity				
	<u>Higher</u>	<u>Same</u>	Lower	<u>Index</u>
Nov	26.81	41.30	31.88	-5.07
Dec	29.73	42.57	27.70	2.03
Business Climate				
	Better	Normal	Worse	Index
Nov	20.86	43.17	35.97	-15.11
Dec	21.33	44.67	34.00	-12.67
Employment				
	Higher	Same	Lower	Index
Nov	24.29	56.43	19.29	5.00
Dec	28.08	50.68	21.23	6.85
Wages				
	<u>Higher</u>	Same	Lower	Index
Nov	28.26	71.01	0.72	27.54
Dec	27.40	71.23	1.37	26.03
Prices Paid				
	<u>Higher</u>	Same	Lower	<u>Index</u>
Nov	42.86	52.86	4.29	38.57
Dec	46.26	49.66	4.08	42.18
Prices Received				
	Higher	Same	Lower	Index
Nov	15.22	71.01	13.77	1.45
Dec	19.31	70.34	10.34	8.97
Capital Spending				
-	Higher	Same	Lower	<u>Index</u>
Nov		52.55	18.25	10.95
D.,	24.92	57.02	17.24	7.50

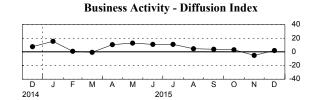


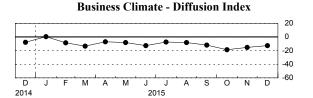
57.93

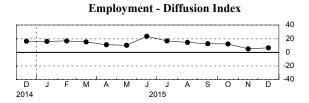
17.24

Dec

24.83

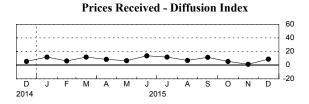


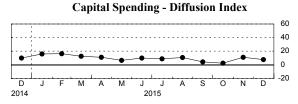












7.59

Forward-Looking Indicators

Expectations Six Months Ahead

Business Activity Business Activity - Diffusion Index Higher Same Lower **Index** Nov 40.15 45.26 14.60 25.55 Dec 39.33 42.00 18.67 20.67 -20 2015 2014 **Business Climate Business Climate - Diffusion Index** 60 Better Same Worse **Index** Nov 26.81 55.07 18.12 8.70 Dec 27.33 57.33 15.33 12.00 2014 **Employment Employment - Diffusion Index Higher** Same Lower Index Nov 30.30 54.55 15.15 15.15 Dec 36.36 51.05 12.59 23.78 Wages Wages - Diffusion Index 80 **Higher** Same Lower <u>Index</u> Nov 54.14 44.36 1.50 52.63 Dec 52.41 45.52 2.07 50.34 **Prices Paid Prices Paid - Diffusion Index** <u>Higher</u> Same Lower <u>Index</u> Nov 50.76 0.76 47.73 20 41.10 2.74 Dec 56.16 53.42 0 **Prices Received Prices Received - Diffusion Index** Higher Same Lower <u>Index</u> 30.53 59.54 9.92 20.61 Nov Dec 36.36 55.24 8.39 27.97 **Capital Spending Capital Spending - Diffusion Index** Higher Lower **Index** Same Nov 47.29 17.05 18.60 35.66 Dec 38.62 46.90 14.48 24.14

Note: Data are not seasonally adjusted.