Business Leaders Survey

Covering service firms in New York, northern New Jersey, and southwestern Connecticut

Note: Survey responses were collected between June 2 and June 9.

Growth stalled in the region's service sector, according to firms responding to the Federal Reserve Bank of New York's June 2022 Business Leaders *Survey*. The survey's headline business activity index fell nine points to 2.2. The business climate index also fell, moving down nine points to -36.2, indicating that firms generally viewed the business climate as worse than normal for this time of year. Employment levels continued to grow at a solid clip, and wage increases remained widespread. The prices paid index reached a new record high, and the prices received index remained near its recent peak. Looking ahead, optimism continued to wane, with firms turning pessimistic about the expected future business climate.

Activity Flat

After three months of growth, business activity in the region's service sector leveled off, according to the June survey. The headline business activity index fell nine points to 2.2, its lowest reading since February. Twenty-nine percent of respondents reported that conditions improved over the month and 27 percent said that conditions worsened. The business climate index fell nine points to -36.2, its lowest reading since March 2021, indicating that on net, firms continued to view the business climate as worse than normal.

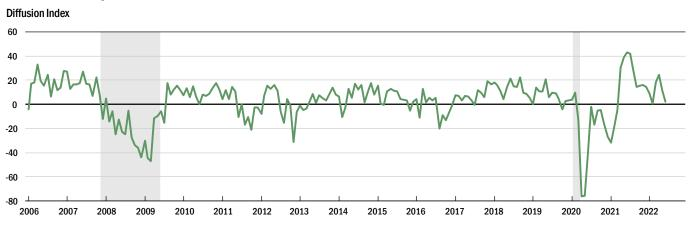
Ongoing Solid Gains in Employment and Wages

The employment index held steady at 18.1, pointing to a solid increase in employment levels. At 55.4, the wages

index was little changed, signaling another month of strong wage growth. The prices paid index rose to a record high of 89.3, and the prices received index was little changed at 45.1, indicating that prices continued to rise at a steep pace. The capital spending index held steady at 6.9.

Firms Pessimistic about Future Business Climate

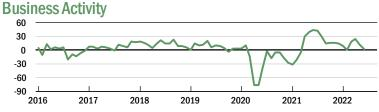
Optimism about the six-month outlook continued to wane. The index for future business activity fell six points to 12.9. The index for future business climate slumped twenty points to -21.3, its lowest level since 2020, indicating that firms expect the business climate to remain worse than normal. Strong gains in employment, wages, and prices are expected in the months ahead.



Business Activity

Current Indicators

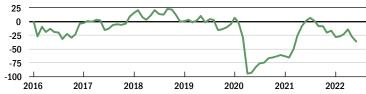
Change from Preceding Month



	Percent Reporting		
	Higher	Lower	Index
May	34.6	23.0	11.5
Jun	29.2	27.0	2.2
Change			-9.3

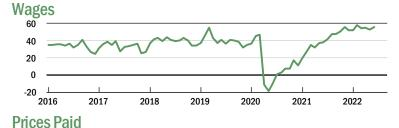
Business Climate

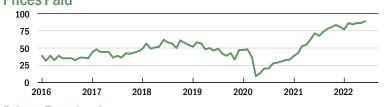
Number of Employees

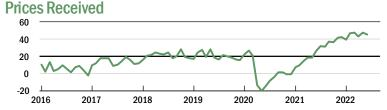


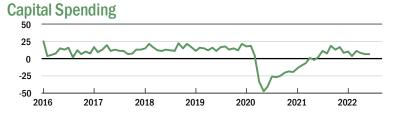
	Percent Reporting		
	Favorable	Unfavorable	Index
May	21.9	49.0	-27.1
Jun	15.8	52.0	-36.2
Change			-9.1

60 30 0 -30 -60 2016 2017 2018 2019 2020 2021 2022









Percent Reporting		
Higher	Lower	Index
30.9	12.6	18.3
32.2	14.1	18.1
		-0.2
	Higher 30.9	Higher Lower 30.9 12.6

	Percent Reporting			
	Higher	Lower	Index	
May	54.5	1.6	52.9	
Jun	57.1	1.7	55.4	
Change			2.5	

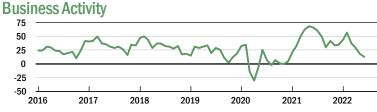
	Percent Reporting		
	Higher	Lower	Index
May	87.4	1.0	86.4
Jun	89.8	0.6	89.3
Change			2.9

	Percent Reporting		
	Higher	Lower	Index
May	50.0	2.6	47.4
Jun	48.0	2.9	45.1
Change			-2.3

	Percent Reporting		
	Higher	Lower	Index
May	26.3	20.0	6.3
Jun	25.9	19.0	6.9
Change			0.6

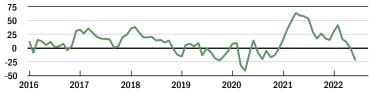
Forward-Looking Indicators

Expectations Six Months Ahead

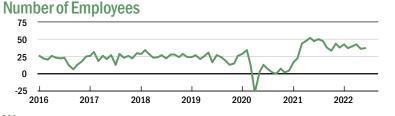


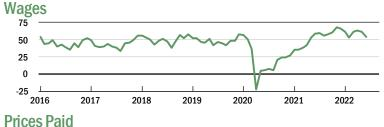
	Percent Reporting		
	Higher	Lower	Index
May	42.2	23.4	18.8
Jun	37.6	24.7	12.9
Change			-5.9

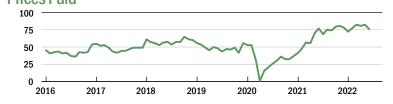
Business Climate

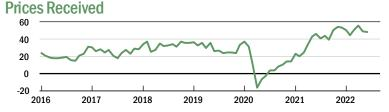


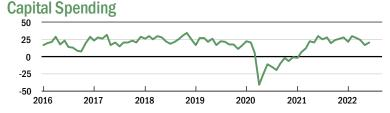
	Percent Reporting		
	Better	Worse	Index
May	28.1	29.7	-1.6
Jun	19.7	41.0	-21.3
Change			-19.7











	Percent Reporting		
	Higher	Lower	Index
May	42.8	7.0	35.8
Jun	46.3	9.1	37.1
Change			1.3

	Percent Reporting		
	Higher	Lower	Index
May	61.5	0.5	61.0
Jun	55.7	1.7	54.0
Change			-7.0

	Percent Reporting		
	Higher	Lower	Index
May	84.0	1.6	82.4
Jun	78.9	2.9	76.0
Change			-6.4

	Percent Reporting		
	Higher	Lower	Index
May	52.7	3.7	48.9
Jun	52.0	4.0	48.0
Change			-0.9

	Percent Reporting		
	Higher	Lower	Index
May	33.0	16.0	17.0
Jun	33.7	13.4	20.3
Change			3.3