# **Reserve Maintenance Seminar**



Federal Reserve Bank of New York September 21, 2005

# **Reserve Maintenance Seminar**

Juan Batista Eartha Collins Dean Cornier Claudette Knight Linda Mason Brian Osterhus Cheryl Rasmussen Donnovan Surjoto

September 2005



## Agenda

- History and purpose of reserves
- Reserve requirement calculation
- Clearing balance requirements
- As-of adjustments
- Account maintenance and position
- Deficiencies, penalties and waivers
- ReserveCalc

### **History & Purpose of Reserves**



### Overview

- Legislation affecting reserve requirements
- Goals of Monetary Policy
- The link between Monetary Policy and the Reserves Market
- Instruments used in the implementation of Monetary Policy

### **Federal Reserve Act (1913)**

 Section 19 of the Act empowers the Federal Reserve to require depository institutions to hold a portion of their deposits as a reserve.

• This fractional reserve system is one of the tools used to implement monetary policy.

### **Federal Reserve Act (1913)**

- Section 19 of the Act is codified in Regulation D.
- Regulation D details the following:

  Definition of a deposit
  Definition of types of deposits
  Computation and maintenance rules for reserve requirements
  Form of reserves

### **Federal Reserve Act (1913)**

- Regulation D details the following: (continued)
  - Deductions from reserve requirements
  - Carryover rules
  - Transitional adjustments for mergers
  - Supplemental and emergency reserve requirements
  - Penalties
  - International Banking Facilities

### **International Banking Act (1978)**

- Brought foreign banks in the U.S. within the federal regulatory framework
- "Leveled the playing field" between domestic and foreign banks
- Key provision for reserve requirements: ALL U.S. branches and agencies of foreign banks are subject to reserve requirements

### Monetary Control Act (1980)

- Reformed reserve requirements to end the problem of banks leaving the Federal Reserve System
- Imposes reserve requirements on all institutions that have transaction accounts, non-personal savings and time deposits, or Eurocurrency liabilities
- Established an exemption amount

### Monetary Control Act (1980)

- <u>Key provisions for reserve requirements:</u>
   ALL depository institutions are subject to reserve requirements including:
  - Member/nonmember commercial banks
  - Thrift institutions (including credit unions)
  - U.S. branches and agencies of foreign banks
  - Edge and agreement corporations
- Created a two week computation and maintenance periods to allow flexibility in managing reserves

### Garn St. Germain Act (1982)

- Includes a number of provisions to facilitate deregulation of the banking industry
- <u>Key provisions for reserve requirements:</u>
  - Requires that institutions with less than \$2 million in reservable liabilities be exempt from reserve requirements
  - Requires that this amount be indexed annually based on aggregate growth of reservable liabilities

### Garn St. Germain Act (1982)

 Key provisions for reserve requirements: Changed computation and maintenance periods for transaction accounts to contemporaneous from lagged **Riegle-Neal Interstate Banking** and Efficiency Act (1994)

- Allows interstate banking and branching
- <u>Key provisions for reserve requirements:</u> Allowing banks to have a multi-state presence, required significant changes to the Federal Reserve account structure
- Subaccounts were created

Effective with the September 22, 2003 report, the criteria for determining whether certain depository institutions will file the FR 2900 weekly or quarterly was modified.

Applies to all institutions <u>except for</u> U.S. branches and agencies of foreign banks and Edge and Agreement corporations 2005 Deposit Reporting Requirements

Exempt		Nonexempt	
Net transaction accounts $\leq$ \$7.0		Net transaction accounts > \$7.0	
million		million, OR Total deposits $\geq$	
		\$1.131 billion reduced reporting	
		limit	
Nonreporters	Annual	Quarterly	Weekly
	Reporters	Reporters	Reporters
Total deposits $\leq$	Total deposits >	Total deposits <	Total deposits $\geq$
\$7.0 million	\$7.0 million	\$169.8 million	\$169.8 million

The Federal Reserve will continue to screen institutions, and inform each institution eligible for reduced reporting

FR 2900 weekly: commercial banks, savings banks, savings and loan associations and credit unions

- Total deposits greater than or equal to the "nonexempt deposit cutoff" and "net transaction accounts" above the indexed level, or
- Total deposits above the "reduced reporting limit", regardless of the level of "net transaction accounts"

FR 2900 quarterly: commercial banks, savings banks, savings and loan associations and credit unions

• Total deposits below the "nonexempt deposit cutoff", and "net transaction accounts" above the indexed level

FR 2910a: commercial banks, savings banks, savings and loan associations and credit unions

• Total deposits between the "exemption amount" and below the "reduced reporting limit", and "net transaction accounts" below the indexed level

### **Uses of Reserves Data**

The primary use of reserves information is for implementing and supporting monetary policy.



## Monetary Policy & the Reserves Market

- The basic link between monetary policy and the economy is through the market for reserves, more commonly known as the federal funds market.
- Institutions borrow and lend on an overnight basis.
- The interest rate charged for the use of these funds is known as the federal funds rate.

### **Importance of Fed Funds Rate**

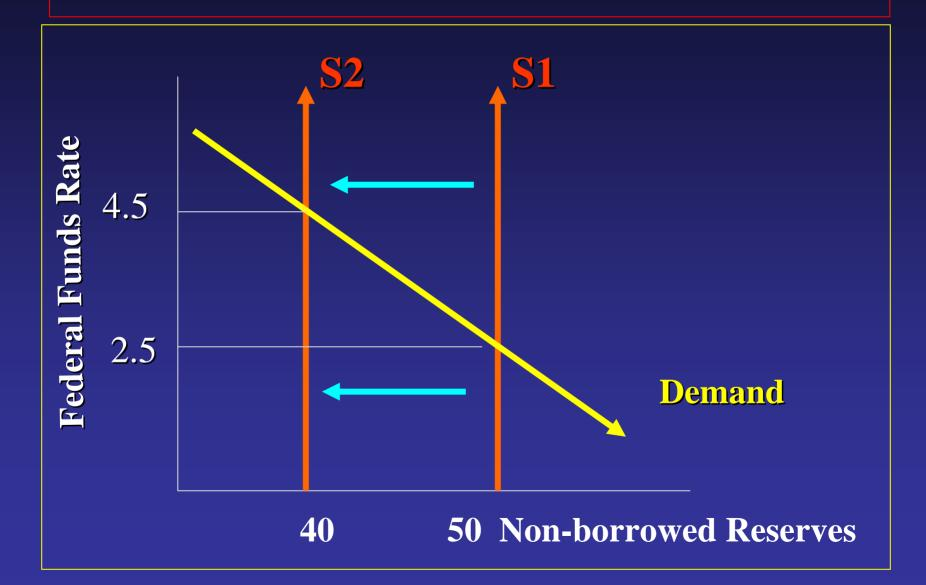
A change in the demand or supply of reserves will result in a change in the federal funds rate which in turn tends to spread quickly to other interest rates.

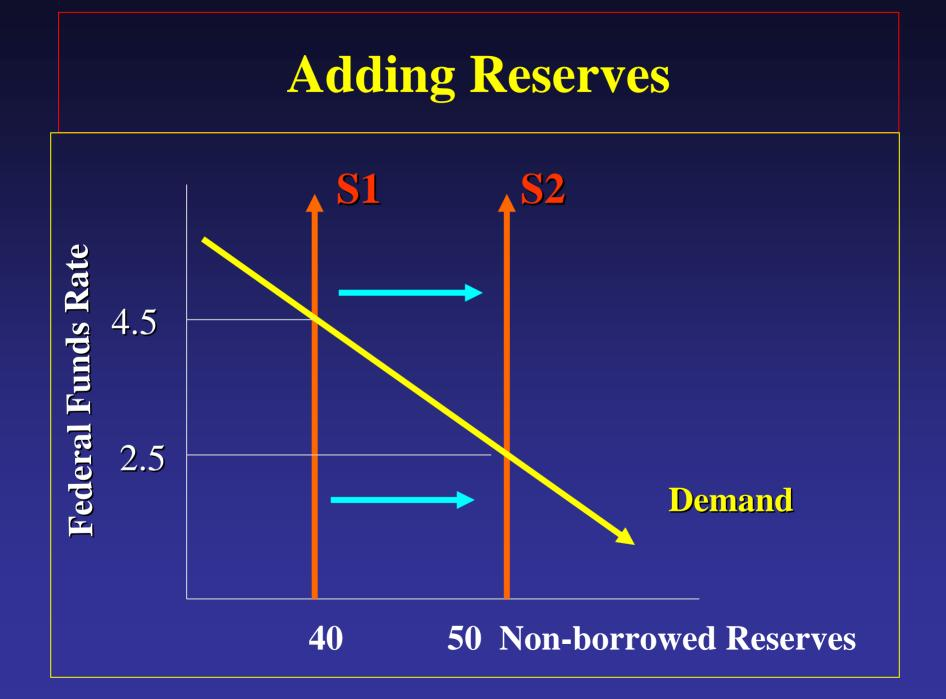


### **Targeting the Fed Funds Rate**

- The Federal Open Market Committee defines the target fed funds rate necessary to promote the goals of maximum employment, stable prices, and moderate long-term interest rates.
- Open Market Operations involve adjustment in the supply of bank reserves, relative to reserve demand, in order to achieve and maintain desired financial market conditions.

### **Draining Reserves**





#### **Reserves Market**

Demand in the Reserves Market is determined by each bank's need to meet reserve requirements as defined in Regulation D.

### **Reserves Market**

- The supply of reserves is the amount of reserves currently in the market which consists of:
  - Discount Window Lending (Borrowed Reserves)
  - Nonborrowed Reserves Influenced by the purchase or sale of securities by the Open Market Trading Desk

### **Monetary Policy**

- The tools used to implement monetary policy :
  - -Reserve Requirements
  - -Discount Window Lending
  - Open Market Operations

# **Reserve Requirement Calculation**

**Dean Cornier** 



### **Objectives**

- Computation Period
- Maintenance Period
- Exemption
- Low Reserve Tranche

- Reserve Requirement
   Calculation
- Transitional Adjustments for Mergers

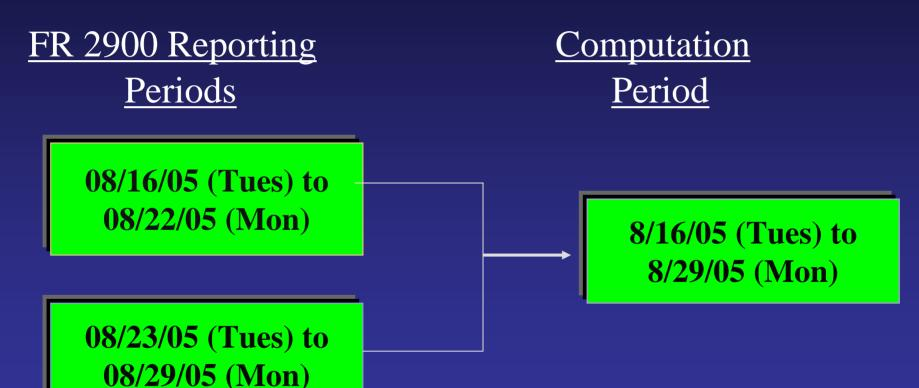
### **Computation Period**

#### Weekly FR 2900:

 The computation period for weekly FR 2900 reporters consists of 14 consecutive days beginning on a Tuesday and ending on the second Monday thereafter.

## Weekly Reporters (FR 2900) Computation Period

Example



#### **Reserve Maintenance Period**

#### Weekly FR 2900:

 A reserve maintenance period for FR 2900 reporters consists of 14 consecutive days beginning on a Thursday and ending on the second Wednesday thereafter.

#### Example

09/15/05 (Thurs) to 09/28/05 (Wed).

#### **Reserve Maintenance Period**

 The reserve requirement to be satisfied during a 14-day reserve maintenance period is based on the daily average level of net transaction accounts during the computation period.

### **Reserve Maintenance Period**

• The <u>weekly</u> reserve maintenance period starts 30 days after the beginning of a computation period.

Computation Period	Maintenance Period
08/16/05 to 08/22/05 08/23/05 to 08/29/05	09/15/05 to 09/28/05

# **Reserve Maintenance Period**

• The same lag is used in the computation of vault cash which is applied to satisfy reserve requirements.

Vault Cash	Computation Period	Maintenance Period
08/16/05 to	08/16/05 to	09/15/05 to
08/29/05	08/29/05	09/28/05

# **Reserve Computation Period**

## Quarterly FR 2900:

• The reserve computation period for quarterly FR 2900 reporters consists of 7 consecutive days beginning on a Tuesday and ending on the following Monday.

## Example

9/20/05 (Tues) to 9/26/05 (Mon)

# **Reserve Maintenance Period**

• The reserve requirement to be satisfied during each <u>quarterly</u> reserve maintenance period is based on the daily average level of reservable liabilities during the 7-day computation period.

<b>Computation Period</b>	Maintenance Periods
(Quarterly)	
09/20/05 to 09/26/05	10/26/05 to 01/18/06

# **Reserve Maintenance Period**

• A <u>quarterly</u> reserve maintenance <u>cycle</u> usually consists of 13 successive <u>one week</u> <u>maintenance periods</u> that begin on the third Thursday following the end of the computation period.

# **Quarterly Reserve Maintenance**

<b>Computation Period</b>	Maintenance Periods
Cycle	(13 Weeks)
(Includes Vault Cash)	
09/20/05 to 09/26/05	10/26/05 to 01/18/06
12/20/05 to 12/26/05	01/25/06 to 04/19/06

# **Exemption Level**

- The exemption level is the amount of an institution's net transaction accounts that is subject to a reserve requirement of zero percent.
- The exemption amount is adjusted annually.
- When calculating reserve requirements, the exemption amount is subtracted from net transaction accounts <u>before</u> the reserve ratios are applied.

# Low Reserve Tranche

- The low reserve tranche is the amount of an institution's net transaction accounts that is subject to a reserve requirement of 3 percent.
- The low reserve tranche is adjusted annually.

# **Reserve Tranche**

• The amount of an institution's reservable liabilities that is <u>over</u> the low reserve tranche is subject to a reserve requirement of 10 percent.



# Low Reserve Tranche

## **Example:**

**Net Transaction Accounts** 

- Reserved at 0 Percent (exemption amount)
- Reserved at 3 percent \$47.6m - \$7.0m = (low reserve tranche)

 Reserved at 10 percent \$100m - \$47.6m = (amount above low reserve tranche) \$ 100m \$ 7.0m

\$40.6m



# Low Reserve Tranche

 Each depository institution that files the FR 2900 report is allocated the full exemption amount and low reserve tranche.



# FR 2930 Annual Report

 Allocation of Low Reserve Tranche and Reservable Liabilities Exemption.

Adjusted annually

# FR 2930 Annual Report

- The following institutions share a single exemption amount and a single low reserve tranche even though they file separate FR 2900 reports:
  - All U.S. Branches and Agencies that have the same foreign direct parent bank, and
  - Edge and Agreement corporations

# Low Reserve Tranche



ABC Bank in Tokyo has three branches located in the U.S. These three U.S. branches would share a single exemption and a single low reserve tranche. Allocation of Low Reserve Tranche and Reservable Liabilities Exemption for U.S. Branches and Agencies of Foreign Banks and Edge and Agreement Corporations

Effective for the 14-day reserve computation period beginning Tuesday,

List below for each office, or for each group of offices filing a single aggregated Report of Transaction Accounts, Other Deposits and Vauit Cash (FR 2000), the amount of the low reserve tranche (Column 3) and the amount of the reservable liabilities exemption (Column 4) to be assigned to each office or group of offices.

-			

PLEASE READ INSTRUCTIONS PRIOR TO COMPLETION OF THIS FORM.

de a brance de	A	- 10 × 1	A		
Column 1	Column 2	Col	mn 3	Golu	imn 4
Name and location of each office reporting on the FR 2900	Federal Reserve District	Amount of Low Reserve Tranche Allocation*		Low Reserve Liabilitie Tranche Exemptio	
		MI	Thou	MI	Thou
TOTAL			-		

If additional space is necessary, please attach a separate sheet.

I certify that the information shown on this report is correct.

Name and address of reporting institution


Please return to:

A copy of this report **must** be submitted to **each** Federal Reserve Bank in whose District an office or group of offices that is allocated a portion of the low reserve tranche or the reservable liabilities exemption is located, one week prior to the computation period for which the allocation reported on this form is to be effective. (Please file even if these allocations are zero.) See the instructions for this report for detailed information pertaining to the allocations and for a list of addresses for each Federal Reserve Bank.

1	
	\$46.5
1	
	5.7

# **Reserve Ratios**

• Reserve requirements are calculated by applying the <u>reserve ratios</u> to the daily average of net transaction accounts in a computation period.



## **Reserve Ratios**

- Reserve ratios are applied to the net transaction accounts of <u>all U.S.</u> depository institutions that are required to file the FR 2900.
- The same reserve ratios are applied to weekly and quarterly FR 2900 reporters.

# **Reserve Ratios**

Categories

Net Transaction Accounts:

From \$0 to (& including) \$7m

Over \$7m to (& including) \$47.6m

**Over \$47.6m** 

Nonpersonal savings & time deposits <u>Eurocurrency Liabilities</u> **Reserve Ratios** 

0 Percent 3 Percent 10 Percent 0 Percent 0 Percent

# **Requirement Calculation**

- Four steps to calculate your Reserve Requirement (RR):
  - 1. Calculate Daily Average Net Transaction Accounts
  - 2. Apply Exemption
  - 3. Apply Reserve Ratios
  - 4. Add RR at 3% to RR at 10% for Total RR

# **STEP 1: Calculate Daily Average NTA**

- Total FR 2900 Week 1 and Week 2 data for: Line A.3 - Total Transaction Accounts
   Line B.1 - Due From U.S. Banks
   Line B.2 - CIPC
- NTA = Total Transaction Accounts (Line A.3) less Due From U.S. Banks (Line B.1) less CIPC (Line B.2)
- Daily Average NTA = NTA/14

# STEPS 2 & 3: Apply Exemption & Reserve Ratios

- Calculate amount of net transaction accounts (NTA) that exceeds the exemption.
- Apply Reserve Ratios:
   (1) Multiply by 3 percent the amount of Daily Average NTA > \$7 million but ≤ Low Reserve Tranche \$47.6 million

(2) Multiply by 10 percent the amount ofDaily Average NTA > Tranche \$47.6 million

# **STEP 4: Sum Requirement**


 Daily Average Reserve Requirement (RR) equals 3% Requirement plus 10% Requirement



# Vault Cash

- Vault Cash is calculated by adding week 1 and week 2 together, then dividing by 14 days (similar to the NTA calculation) to derive the daily average.
- Vault Cash is used to satisfy required reserves, and is factored in <u>after</u> reserve requirements and tranche loss adjustments have been calculated.

# **Reserve Requirement Calculation Workshop**



**Dean Cornier** 

<b>Step One- Calculate Net Transaction Accounts</b>										
	Sample FR 2900- Week 1									
		(\$ in thousands)								
	Tues	Wed	Thur	Fri	Sat	Sun	Mon	TOTAL		
	(col.1)	( <b>col.2</b> )	(col.3)	( <b>col.4</b> )	(col.5)	( <b>col.6</b> )	( <b>col.7</b> )	( <b>col.8</b> )		
A1a	0	0	0	0	0	0	0	0		
A1b	0	0	0	0	0	0	0	0		
A1c	75,000	150,000	125,000	128,000	128,000	128,000	35,000	769,000		
A2	5,000	5,000	3,000	3,000	3,000	3,000	3,000	25,000		
<b>A3</b>	80,000	155,000	128,000	131,000	131,000	131,000	38,000	794,000		
<b>B1</b>	1,000	1,000	1,000	1,000	1,000	1,000	1,000	7,000		
<b>B2</b>	20,000	75,000	50,000	50,000	50,000	50,000	5,000	300,000		

Step One- Calculate Net Transaction Accounts									
	Sample FR 2900- Week 2								
	(\$ in thousands)								
	Tues (col.1)	Wed (col.2)	Thur (col.3)	Fri (col.4)	Sat (col.5)	Sun (col.6)	Mon (col.7)	TOTAL (col.8)	
A1a	0	0	0	0	0	0	0	0	
A1b	0	0	0	0	0	0	0	0	
A1c	200,000	250,000	50,000	100,000	100,000	100,000	100,000	900,000	
A2	3,000	3,000	3,000	3,000	3,000	3,000	3,000	21,000	
A3	203,000	253,000	53,000	103,000	103,000	103,000	103,000	921,000	
<b>B1</b>	2,000	1,000	1,000	1,000	1,000	1,000	1,000	8,000	
<b>B2</b>	50,000	100,000	10,000	50,000	50,000	50,000	40,000	350,000	

## **Step One- Calculate Daily Average NTA**

## FR 2900

	Week 1 + Week 2 =	<u>Total</u>
Total Transaction Accounts (Line A3)	+	=
Due From U.S. Banks (Line B1)	+	=
Cash Items In Process of Collection (Line B2)	+	=
	<u>Total</u>	
Total Transaction Accounts (Line A3)		
- Due From U.S. Banks (Line B1)		
- Cash Items In Process of Collection (Line B2)		
= NTA		
NTA/14 = Daily Average NTA		

## **Step Two- Apply Exemption**

Daily Average NTA

Exemption

-7,000

Daily Average NTA > Exemption

## **Step Three- Apply Reserve Ratios**

Daily Average NTA > 7,000 but  $\leq$  Tranche (47,600)

(Daily Average NTA >7,000 but  $\leq$  47,600) x 3% = **RR at 3%** 


Daily Average NTA > Tranche (47,600)

(Daily Average NTA > 47,600) x 10% = RR at 10%

### Step Four- Add RR at 3% to RR at 10%

RR at 3% + RR at 10% = **Daily Average RR** 





### **Step One- Calculate Net Transaction Accounts**

FR 2900

	Week 1	+	Week 2	=	Totals
Total Transaction Accounts (Line A3)	794,000	+	921,000	=	1,715,000
- Due From U.S. Banks (Line B1)	7,000	+	8,000	=	15,000
- Cash Items In Process of Collection (Line B2)	300,000	+	350,000	=	650,000
		<u>Tota</u>	<u>1</u>		
Total Transaction Accounts (Line A3)		1,71	5,000		
- Due From U.S. Banks (Line B1)		1:	5,000		
- Cash Items In Process of Collection (Line B2)		<u>650</u>	<u>0,000</u>		
= NTA		1,050	0,000		

NTA/14 = Daily Average NTA 1,050,000/14 = **75,000** 

**<u>75,000</u>** is the **<u>Daily Average NTA</u>** we will use to calculate the **<u>Daily Average RR</u>** 

## **Step Two- Apply Exemption**

Daily Average NTA	75,000
- Exemption	(7,000)
=Daily Average NTA > Exemption	68,000

## **Step Three- Apply Reserve Ratios**

Daily Average NTA > 7,000 but  $\leq$  Tranche (47,600) 40,600

(Daily Average NTA >7,000 but  $\leq 47,600$ ) x 3% = **RR at 3%** 40,600 x .03 = **1,218** 

Daily Average NTA > Tranche (47,600)27,400(Daily Average NTA > 47,600) x 10% = **RR at 10%**27,400 x .10 =**2,740** 

## Step Four- Add RR at 3% to RR at 10%

RR at 3% + RR at 10% = Daily Average RR



# **Report of Required Reserves**

 The Federal Reserve Bank of New York calculates reserve requirements and provides a <u>report of required reserves</u> to depository institutions before the start of each maintenance period.

# **Report of Required Reserves**

 A preliminary report of required reserves is delivered via fax or email to each depository institution on the second Thursday of a maintenance period only if FR 2900 data for that corresponding computation period is <u>incomplete</u>.



# **Report of Required Reserves**

 However, for those institutions with complete data, a <u>final report</u> of required reserves is delivered on the business day following the day we receive the complete data.

	FEDERAL RESERVE BANK OF NEW YORK	XRPA016U	
District: 02	<b>REPORT OF REQUIRED RESERVES</b>	<b>RUN DATE:</b>	050805
	(DAILY AVERAGES IN THOUSANDS)	<b>RUN TIME:</b>	190115

123456789 1234567898

#### CLASS BANK AND TRUST 1123 FEDERAL RESERVE STREET NEW YORK NY 11111

#### 

xx FINAL xx xxxxxxxxxxxxxxxxxxx

#### RESERVES REQUIRED FOR BI-WEEKLY MAINTENANCE PERIOD FROM 5/26/05 to 06/08/05

CATEGORY	DAILY AVO DEPOSIT (000)	G PERCENT 'S APPLIED	DAILY AVG REQUIRED (000)	
RESERVABLE LIABILITIES REPORTE	<b>D</b>			
FROM 4/26/05 TO 5/09/05				
NET TRANSACTION ACCOUNTS				
EXEMPT	7,000			
UP TO (\$ 47.600) MILLION	40,600	3.000	1,218	
<b>OVER (\$ 47.600) MILLION</b>	10,000	10.000	1,000	
RESERVE REQUIREMENT LESS TRANCHE LOSS ADJUSTMEN	JT		2,218	800
LESS TRANCHE LOSS ADJUSTMET LESS USABLE PORTION OF	11		319	000
319 REPORTED VAULT CASH			517	
FROM 04-26-05 TO 05-09-05				
		~		
<b>RESERVES TO BE MAINTAINED</b>			1099	
CLEARING BALANCE REQUIREMENT			50	
TOTAL BALANCE REQUIRED WITH		ORK		1,149

# **Transitional Adjustment for Mergers**

- When two institutions merge, the surviving institution's reserve requirement is higher than the combined reserve requirements of the merging institutions.
- This is due to the loss of the low reserve tranche and exemption of the nonsurviving institution.

# **Transitional Adjustment for Mergers**

• The increase in the requirement is phased in over a seven quarter period.



#### **Example of a Transitional Adjustment for a Merger**

	Bank A (non-survivor)	Bank B (survivor)	Bank AB (merged s	survivor)
Daily Average NTA -Exempt =Daily Average NTA > 7,000	100,000 -7,000 0 93,000	150,000 -7,000 143,000	250,000 -7,000 243,000	
Daily Average NTA>7,000 b $\leq 47,600 \text{ x} .03 = \text{RR at } 3\%$		1,218	1,218	
RR > 47,600  x .10 = RR  at	10% 5,240 6,458	10,240 11,458	20,240 21,458	
Merged RR (Bank AB)	0,400	11,400	21,400	21,458
Sum of Separate RR	6,4:	58 + 11,458 =		(17,916)
Difference is the Tranche Loss Effect 21,458 - 17,916 =				3,542
Tranche Loss Adjustment = (Tranche Loss Effect) x (.875) Merged RR (Bank AB) – Tranche Loss Adjustment =			3,542 x .875 = 21,458 - 3,099 =	<u>3,099</u> <u>18,359</u>

# Transitional Adjustment for Mergers

Maintenance periods occurring during quarters following merger	Number of weeks In quarter	Percentage applied to tranche loss effect to determine amount to be subtracted from reserve requirement
Quarter 1	16	87.5
Quarter 2	12	75.0
Quarter 3	14	62.5
Quarter 4	12	50.0
Quarter 5	14	37.5
Quarter 6	12	25.0
Quarter 7	14	12.5
Quarter 8 and succeeding		0

#### **Summary**

- Computation Period
- Maintenance Period
- Exemption
- Low Reserve Tranche

- Reserve Requirement
   Calculation
- Transitional Adjustments for Mergers

**Clearing Balance Requirements** 

Juan Batista



#### **Objectives**

- Clearing Balance Requirement Policy

   Define clearing balance requirement
   When and why policy was established
- Why establish and use clearing balances
- Policies and Procedures regarding implementation of clearing balance requirements

#### **Objectives**

- Earnings Credits
  - Priced versus non-priced services
  - Calculation of earnings credits
  - Services eligible to use earnings credits



# Clearing Balance Requirement Policy

- A clearing balance requirement is an amount that an institution may contract (or be required) to maintain with a Reserve Bank in addition to any reserve balance requirement.
- Clearing balance requirements were implemented as a result of the Federal Reserve Act (as amended by the Monetary Control Act of 1980) and the International Banking Act of 1978.

## Clearing Balance Requirement Policy

- A Reserve Bank may impose a clearing balance requirement if an institution has a history of frequent overnight or daylight overdrafts.
- Balances held to meet a clearing balance requirement, up to a limit, generate earnings credits that can be used to offset service charges an institution may incur through use of eligible Reserve Bank services.

## Clearing Balance Requirement Policy

• Earnings credits on maintained clearing balances provide a return comparable to what the institution would receive on funds held with a correspondent.

• The institution can use earnings credits to offset Federal Reserve service charges that settle in its own account.

- Must have a Federal Reserve Master Account
- \$25 thousand minimum clearing balance requirement
- Same maintenance period used for reserve requirements applies to clearing balance requirements
- Expected to maintain a daily average balance within a range (Clearing Balance Band).

 Clearing Balance Band is equal to the greater of \$25,000 or two percent of <u>clearing balance</u> requirement.

Example 1 Clearing Balance Requirement is \$400,000 Two Percent of \$400,000 is \$8,000 Therefore, the Clearing Balance Band is \$25,000.

Example 2

Clearing Balance Requirement is \$1,500,000 Two Percent of \$1,500,000 is \$30,000 Therefore, the Clearing Balance Band is \$30,000.

- If an institution fails to maintain the daily average balance above the low end of the Clearing Balance Band, then it is considered deficient and a penalty may be imposed.
- If an institution maintains daily average balances in excess of the clearing balance requirement but within the Clearing Balance Band, additional earnings credits are generated.

- Clearing balance accounts are monitored for both overnight and daylight overdrafts, with penalties imposed if overdrafts occur.
- As-of adjustments can be applied to clearing balance accounts
- Clearing balance requirements can be changed as often as every maintenance period.

- Institutions can increase or decrease the level of earnings credits to maintain an amount sufficient to cover billable charges.
- Changes to earnings credits result from changing the clearing balance requirement.

- Financial Services
  - Clearing Balance Calculator
  - WWW.FRBSERVICES.ORG

- To change a clearing balance requirement an institution must do the following:
  - Contact the Deposit Reports Division in writing and request a change.
  - Indicate the current clearing balance, new clearing balance and effective date for the change. Deposit Reports Division staff require 5 days notice prior to the effective date of the change.
  - The effective date of a clearing balance change must be the first day of a maintenance period.

- Correspondence can be addressed to: The Federal Reserve Bank of New York Attn: Deposit Reports Division
   33 Liberty Street New York, New York 10045
- Alternately, correspondence can be faxed to: (212) 720 - 5025

#### **Why Use Clearing Balances**

- To hold balances above reserve requirement in order to facilitate clearing needs
- To generate earnings credits to pay for priced services

- Earnings credits can only be used to offset charges for Federal Reserve priced services
- The following are considered priced services:
  - Automated Clearing House Services
  - Funds Transfer
  - Commercial Check Clearing and Collection Services
  - Payor Banks
  - Return Checks

- The following are also considered priced services :
  - Securities Safekeeping Services
  - Federal Reserve Float
  - Any new services which the Federal Reserve system offers, including but not limited to, Payment Services that affect electronic transfer of funds

- Earnings credits cannot be used to offset charges from non-priced services.
- Non-priced services are those services provided to institutions which are necessary for institutions to monitor and manage their account. Non-priced services are:
  - Accounting Information Services
  - Cash Management Services

Eligible earnings credits are calculated based on the following formula every maintenance cycle:

[ (Eligible Clearing Balances x 90 Percent x Average Discounted T-Bill rate) + (Eligible Clearing Balance x MRR x Average Federal Funds Rate) ] x Days Carried/360 days = Earnings Credits where:

# Eligible Clearing Balance =the sum of the institution's actual daily,<br/>clearing balance, (up to the maximum clearing,<br/>balance band) divided by the days in the<br/>maintenance period (either 7 or 14 days))90 Percent =the eligible clearing balance is multiplied by,<br/>90 Percent, to adjust for the reserve,<br/>requirement imputed to the Reserve Banks,<br/>(Referred to as the Marginal Reserve Ratio on<br/>your, statement)

Eligible earnings credits are calculated based on the following formula every maintenance cycle:

[ (Eligible Clearing Balances x 90 Percent x Average Discounted T-Bill rate) + (Eligible Clearing Balance x MRR x Average Federal Funds Rate) ] x Days Carried/360 days = Earnings Credits where:

Discounted T-Bill Rate=80 Percent of the rolling 13-week average of<br/>the annualized coupon-equivalent yield of<br/>three-month Treasury bill in the secondary<br/>market.MRR =the depository institution's calculated<br/>marginal reserve rate. A depository institution<br/>that meets its reserve requirement entirely,<br/>with vault cash is assigned a marginal reserve<br/>requirement of zero in this calculationAverage Federal Funds Rate =weekly average Federal Funds Rate (FF)

Marginal Required Reserve Rate (MRR) is defined as:

- Zero for Net Transaction accounts ≤ \$7.0 million
- 3% for Net Transaction accounts > \$7.0 million and ≤ \$47.6 million
- 10% for Net Transaction accounts > \$47.6 million

Average federal funds rate :

• Two week average federal funds rate can be found at the following website:

http://www.federalreserve.gov/releases/h15/update/

#### Example 1:

ABC Bank has met its clearing balance requirement of \$20 million. ABC is a weekly reporter with a calculated MRR of 3 percent. The current T-Bill rate is 3.44 percent and the Federal funds rate is 3.50 percent. Calculate the earnings credits.

For the maintenance period in question, this bank will accrue earnings credits calculated as follows:

#### ABC BANK

 $[(EC Balance_ x_{x}.90\%),(80\% x_{x}^{3} Month T-Bill rate) + (EC Balance_ x_MRR), x_{x}FF)]_{1}$   $($20MM, x_{x}.90), (.80\% x_{x}.0344), + ($20MM, x_{x}.03), x_{x}.0350)$ 

Days Carried/360 Days 7/360 Calculated Earnings Credits \$10,040,33

#### Example 1

ABC Bank will receive \$10,040.33 in earnings credits for the week ending Wednesday. The bank will receive earnings credits on 90 Percent of its clearing balance at the discounted T-Bill rate and on three percent of its eligible clearing balance at the Fed Funds Rate.

#### Example 2:

DEF Bank has met its clearing balance requirement of \$20 million. DEF is a weekly reporter with a calculated MRR of 3 percent. The current T-Bill rate is 2.94 and the Federal funds rate is 2.98 percent.

Calculate earnings credits.

#### **Calculation of Earnings Credits**

For the maintenance period in question, this bank will accrue earnings credits calculated as follows:

#### ABC BANK

 $[(EC Balance_x, .90\%), (80\%, x, 3 Month, T-Bill, rate) + (EC Balance_x, MRR), x, FF)]_{1}$   $($20MM, x_{x}.90), (80\%, x, 3 Month, T-Bill, rate) + ($20MM, x_{x}.93), x_{x}.9298, (.80, x_{x}.9294), + ($20MM, x_{x}.93), x_{x}.9298, (.80, x_{x}.9294), + ($20MM, x_{x}.93), x_{x}.9298, (.80, x_{x}.9294), + (.80, x_{x}.9294), +$ 

Days Carried/360 Days 7/360 Calculated Earnings Credits \$8,579,677

#### Example 2 :

DEF Bank will receive \$8,579.67 in earnings credits for the week-ending Wednesday. The bank will receive earnings credits on 90 percent of its clearing balance at the discounted T-Bill rate and on three percent of its eligible clearing balance at the Fed Funds Rate.

# **As-of Adjustments**

#### Linda Mason



#### **Objectives**

- What are as-of adjustments?
- What is the purpose of as-of adjustments?
- How does an as-of adjustment affect a depository institution's reserves/clearing position?
- Why are as-of adjustments issued?
- Who can issue as-of adjustments?

#### **Objectives**

- What is the life cycle of an as-of adjustment?
- How are as-of adjustments applied?
- Can an as-of adjustment be unapplied or moved, after the fact?

#### **Definition**

 An as-of adjustment is a "memorandum" item that is applied by a Reserve Bank to an institution's position for a particular maintenance period

• It offsets the effect of a transaction or reporting error on an institution's position.

### Purpose

- The purpose of an as-of adjustments is to correct errors that would otherwise result in a gain or loss to an institution and to correct for reporting errors.
- As-of adjustments are issued from the date the error occurred to the date prior to the date the correcting entry is made. (The number of days will usually not exceed 45.)

### **As-of Adjustment Threshold**

 Transaction-based errors of an initial amount of \$25,000 or greater and an aggregate amount of \$250,000 or more will be issued automatically.

 Adjustments that fall below the \$25,000/\$250,000 threshold will be issued on a case-by-case basis

### **Transaction-based As-of Adjustments**

• Applied to the period following the correction of the error.

• Never applied to the periods prior to the period in which it occurred.

### **Affects of As-of Adjustments**

- Debit as-of adjustments reduce the reserve and/or clearing position of a bank, therefore the institution will need to increase its balances in the maintenance period where the debit as-of adjustment is applied, to offset the negative effect.
- Credit as-of adjustments increase the reserve and/or clearing position so the institution may maintain a lower balance for the maintenance period where the credit as-of adjustment is applied.

### **Reasons for Issuing As-of Adjustments**

• Reserve Bank errors

• Depository institution errors

• Other miscellaneous causes

### **Reserve Bank Errors**

#### Basic principles –

- A DI should not gain or lose in its cumulative reserve and/or clearing balance position as a result of accounting or administrative errors or delays in processing transactions by a Reserve Bank.
- Fed errors include:
  - Failure to post a to a DI account
  - Posting to a DI account prematurely
  - Posting to the wrong account
  - Posting an incorrect amount

### **Depository Institution Errors**

• FR 2900 Reporting errors

• DI – caused processing errors

# **Miscellaneous Causes**

- Unusual circumstances
- Reserve deficiencies
- Improper transfers

### **Priced – Float As-of Adjustments**

- Non-standard Holidays
- Voluntary Closings

# FR 2900 Caused As-Of Adjustments

- To correct for revisions to the Report of Transaction Accounts, Other Deposits and Vault Cash (FR 2900)
- As-of adjustments are issued to periods revised to eliminate a deficiency or excess created from revised data.

# FR 2900 Caused As-Of Adjustments

 An offsetting as-of adjustment will be applied to future maintenance periods <u>only</u> to allow an institution to make use of excess reserves held in the revised periods or to allow an institution to compensate for deficiencies that occurred in the revised periods.



• As-of adjustments are issued by:

- FRB Check Department

# Life Cycle of As-Of Adjustments

#### **Problem Identification**

- A depository institution identifies its account was incorrectly credited or debited and notifies the appropriate FRBNY operating area.
- The FRBNY operating area identifies that an error has occurred with an accounting transaction. The institution will be notified as soon as possible.

# Life Cycle of As-Of Adjustments

#### Creation of As-Of Adjustment

- The depository institution is notified that an as-of adjustment will be issued in order to neutralize the impact of the error.
- The requesting area forwards the request to Deposit Reports Division for approval and application.

### Life Cycle of As-Of Adjustments

### Application of As-Of Adjustment

- The Deposit Reports Division contacts the institution to discuss the application of the as-of adjustment if approved.
- The as-of adjustment is processed and applied to the institution's reserve and/or clearing position.

# **Application of As-Of Adjustments**



#### • FRB

• Depository Institution (routine adjustments)

# **Application of As-Of Adjustments**

- FRBNY usually applies as-of adjustments to the maintenance period that immediately follows the current maintenance period.
- The as-of adjustment may be applied to the maintenance period in which the error occurred only in extenuating circumstances with approval by the Board.

### **Application of As-Of Adjustments**

• When offsetting adjustments are applied to two depository institutions, both must be applied on the same day to the maintenance period that immediately follows the current maintenance period. As-of Adjustment Workshop

**Cheryl Rasmussen** 



## **Scenario 1 - Weekly Reporter**

#### Facts

- Bank A: Debit transaction error
   From 08/04/05 to 08/08/05 (5 days)
   Corrected: 08/09/05
- Current Maintenance Period: 08/04/05 to 8/17/05
- Future Maintenance Period: 08/18/05 to 08/31/05
- Deposit Reports contacts DI on 08/10/05

When can credit as-of adjustment be applied?

Sun	Mon	Tue	Wed	Thu	Fri	Sat
	1	2	3	4	5	<u>6</u>
7	8	9	<u>10</u>	<u>11</u>	<u>12</u>	<u>13</u>
<u>14</u>	<u>15</u>	<u>16</u>	<u>17</u>	18	19	20
21	22	23	24	25	26	27
28	29	30	31			

Sun	Mon	Tue	Wed	Thu	Fri	Sat
	1	2	3	4	5	6
7	8	9	10	11	12	13
14	15	16	17	<u>18</u>	<u>19</u>	<u>20</u>
21	22	23	24	25	<u>26</u>	27
<u>28</u>	<i>29</i>	30	<u>31</u>			

### **Scenario 1 - Weekly Reporter**

Credit as-of adjustment would be applied as follows:

 Maintenance period that immediately follows current maintenance period (08/18/05 to 08/31/05)

# **Scenario 2 - Weekly Reporter**

#### Facts:

- Bank B: Credit transaction error From 07/26/05 to 08/03/05 (9 days) Corrected: 08/04/05
- Current Maintenance Period: 08/04/05 to 08/17/05
- Prior Maintenance Period: 07/21/05 to 08/03/05
- Future Maintenance Period: 08/18/05 to 08/31/05
- Deposit Reports contacts DI on 08/05/05

When can debit as-of adjustment be applied?

# **JULY 2005**

Sun	Mon	Tue	Wed	Thu	Fri	Sat
					1	2
3	4	5	6	7	8	9
10	11	12	13	14	15	16
17	18	19	20	<u>21</u>	22	<u>23</u>
<u>24</u>	25	<u>26</u>	27	28	<u>29</u>	<u>30</u>
<u>31</u>						

Sun	Mon	Tue	Wed	Thu	Fri	Sat
	1	2	<u>3</u>	4	5	6
7	8	9	10	11	12	13
14	15	16	17	18	19	20
21	22	23	24	25	26	27
28	29	30	31			

Sun	Mon	Tue	Wed	Thu	Fri	Sat
	1	2	3	4	5	<u>6</u>
7	8	9	<u>10</u>	<u>11</u>	<u>12</u>	<u>13</u>
<u>14</u>	<u>15</u>	<u>16</u>	<u>17</u>	18	19	20
21	22	23	24	25	26	27
28	29	30	31			

Sat Sun Mon Tue Wed Thu Fri 4 5 <u>15 16 17 18 19</u> 23 24 25 26 <u>21</u> <u>28</u> 

### **Scenario 2 - Weekly Reporter**

Debit as-of adjustment would be applied as follows:

 Maintenance period that immediately follows current maintenance period (08/18/05 to 08/31/05)

# **Scenario 3 - Weekly Reporter**

#### Facts:

- Bank C: Debit transaction error From 08/03/05 to 08/12/05 (10 days) Corrected: 08/15/05
- Current Maintenance Period: 08/04/05 to 08/17/05
- Prior Maintenance Period: 07/21/05 to 08/03/05
- Future Maintenance Period: 08/18/05 to 08/31/05
- Deposit Reports contacts DI on 08/16/05 (day 13 of maintenance period)

When can credit as-of adjustment be applied ?

### **JULY 2005**

Sun Mon Tue Wed Thu Fri Sat 12 13 14 15 21 22 19 20 <u>23</u> **27** <u>31</u>

Sun Mon Tue Wed Thu Fri Sat

	1	2	<u>3</u>	4	5	6
7	8	9	10	11	12	13
14	15	16	17	18	19	20
21	22	23	24	25	26	27
28	29	30	31			

Sun	Mon	Tue	Wed	Thu	Fri	Sat
	1	2	3	4	5	<u>6</u>
7	8	9	<u>10</u>	<u>11</u>	<u>12</u>	<u>13</u>
<u>14</u>	<u>15</u>	<u>16</u>	<u>17</u>	18	19	20
21	22	23	24	25	26	27
28	29	30	31			




### **Scenario 3 - Weekly Reporter**

Credit as-of would be applied as follows:

• Maintenance period that immediately follows the current maintenance period (08/18/05 to 08/31/05)

# Account Maintenance & Position

**Eartha Collins** 



# Objectives

- Account Structure
- How to Satisfy Reserve/Clearing Requirement
- Account Maintenance
- Position and Position Reports
- Tools for Managing Position

- Master Account (Direct Account)
- Subaccount
- Correspondent/Pass-through Account
- Respondent
- Pass-Through Reserves

#### **Master Account**

 The Federal Reserve's account structure assigns each separately chartered (or licensed) institution a single master account at a designated Reserve Bank where all its activities with the Federal Reserve will be settled

 Foreign-related institutions, U.S. branches and agencies of the same foreign parent bank, and the offices of an Edge or Agreement corporation will have a <u>single</u> master account for each group of offices located in the same state and same Federal Reserve District.

#### What is a Master Account?

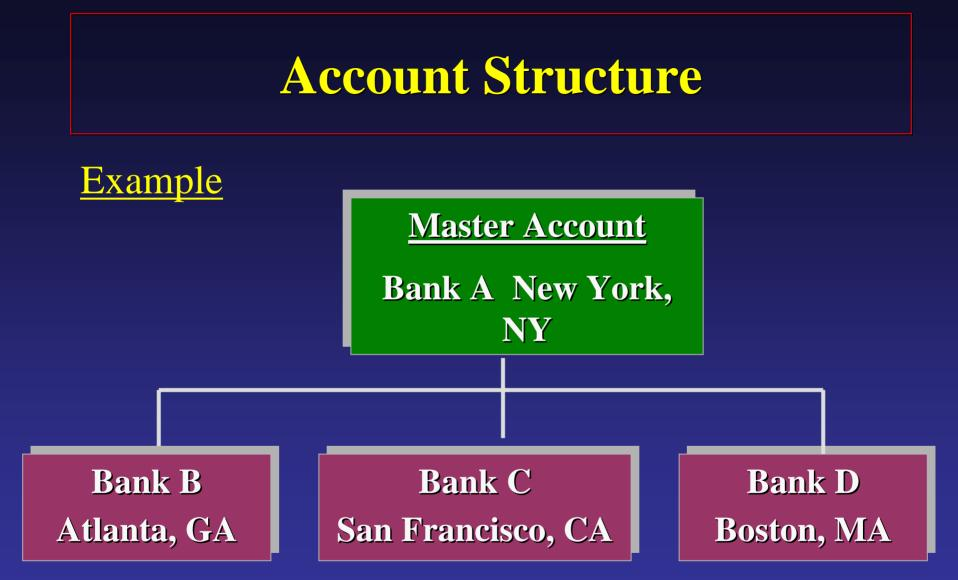
• It is a record of financial transactions that reflects the financial rights and obligations of an account holder and the Reserve Bank

#### How is a Master Account used?

- A Master Account allows a DI to settle and pay for services and/or maintain balances needed to meet its reserve requirement
- The Reserve Bank handling your master account will also administer all aspects of your account management which include reserve/clearing balance administration

#### How to establish a master/direct account

- Execute a Master Account Agreement form (included in Operating Circular 1, Account Relationships)
- Submit the Agreement to FRBNY's Accounting Operations Division at least 30 business days before the date you wish to open the account



### **Subaccounts**

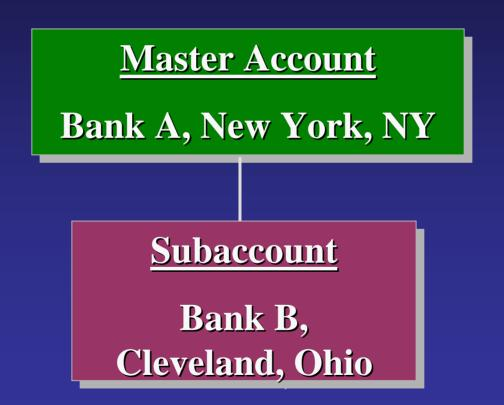
 A subaccount is an informational record of a subset of transactions that affect the master account



#### How to establish a subaccount

- Must complete the "Subaccount Designation" form (included in Operating Circular 1, Account Relationships)
- Submit request to the Accounting Operations Division at least 15 business days before you wish the subaccount opened

### Example:



#### **Correspondent (Pass-Through Account)**

 A correspondent is an institution that has authorized a Reserve Bank to allow transactions to its master account on behalf of one or more respondents

### Respondent

• A respondent is an institution that settles some or all of its non-Fedwire transactions in another institution's master account



#### How to establish Pass-through Relationships

- Both the correspondent and respondent institutions must complete a Pass-Through Agreement form (included in Operating Circular 1, Account Relationships)
- Submit request to FRBNY's Deposit Reports Division at least 5 business days before the start of the maintenance period in which you wish to establish the relationship

#### Example:

- Bank USA (Correspondent Account) located in FRBNY District
- Bank SA (Pass-through respondent) located in FRB Atlanta District
  - Bank SA must file its deposit reports directly with the Federal Reserve Bank of Atlanta, which is the District in which it is located.

### **Pass-Through Reserves**

 Any depository institution that is required to maintain reserve balances <u>and</u> is a nonmember depository institution, a U.S. branch or agency of a foreign bank, or an Edge or agreement corporation

# Satisfying Reserve/Clearing Requirements

### Reserve <u>Requirement</u>

Vault Cash Account Balances

- Direct Account
- Pass-through Account

**Clearing Balance Requirement** 

Account Balances - Direct Account

# **Satisfying Reserve Requirement**

### Vault Cash

- Same computation period as deposit data
- Cannot be used to meet reserve requirements in a different maintenance period
- Cannot be used to offset clearing balance requirement

# **Satisfying Reserve Requirement**

#### **Account Balances**

 Net total of all transactions (debits/credits) held in the master account at the end of day (EOD) at a Federal Reserve Bank



• What is a maintenance period and when is settlement day?

- When is a maintenance period finalized?
- What is Position?

### **Maintenance period**

- Weekly reporters
- 14-Day period in which to maintain and settle required reserves and/or clearing balance requirement
  Quarterly reporters
  - 7-Day period in which to maintain and settle required reserves and/or clearing balance requirement

#### Weekly Lagged Maintenance Cycle (14-day cycle)

#### **Computation Period**

FR 2900 & Vault Cash Week 1	Report Week 08/16/05 - 08/22/05 (Week One) Report Week 08/23/05 - 08/29/05 (Week Two)	
	FR 2900 & Vault Cash Week 2	Maintenance Period 09/15/05 through 09/28/05 Thurs Wed

## **Quarterly Maintenance Cycle**

(7-day cycle for 13 weeks)

**FR 2900** 

&

Vault Cash

**Computation Period** 

- Report week 06/21/05 - 06/27/05

Actual Quarter

Beginning 07/21/05 Ending 10/19/05

**Maintenance periods** 

07/21/05 through 10/19/05

### When is a maintenance period finalized?

• For both weekly and quarterly reporters, a maintenance period is finalized 28 days after the maintenance period has ended.

- Position is a measure of a depository institution's compliance with reserve and/or clearing balance requirements
- Position is initially determined by evaluating the difference between total maintained and total required.



- If negative, deficient in reserves and/or clearing balance requirement.
- If positive, excess in reserves and/or clearing balance requirement.



### **Factors that affect position are:**

- Vault Cash
- Account Balances
- Overnight Overdrafts
- As-of Adjustments
- Clearing Balance Band
- Carryover
- Carryin

### **Overnight Overdrafts**

- Negative end of day (EOD) balance in a Direct or Pass-Through account
  - Direct impact (decrease) on total maintained balances

### **As-of Adjustments**

- Directly impacts total maintained balances
  - a debit as-of adjustment reduces total maintained balances for the maintenance period
  - a credit as-of adjustment increases total maintained balances for the maintenance period

### **Clearing Balance Band**

• If maintained within the upper level, can generate extra earnings credits.

• If maintained within the lower level, can offset the effect of a deficiency.

### Carryover

- Carryover is an excess or deficiency amount that can be carried over to the <u>next</u> maintenance period.
- Cannot be carried over to subsequent periods.

### **Carry-in**

• The amount of carryover brought into the current maintenance period from the previous maintenance period.

### How is carryover calculated?

- Gross RR plus RQCB (if any) equals total requirement;
- Multiply total requirement by 4%, or \$50,000, which ever is greater;
- Subtract the RQCB band, if any (the RQCB band is computed at 2% of the RQCB or \$25,000 which ever is greater);

Equals Maximum Allowable Carryover

### Example:

**Reserve Requirement** 1,231 **Clearing Balance Requirement** 200(1) Total Requirement 1,431 (2) Total requirement 1,431 x 4% or \$50,000, whichever is greater 57 (3) Minus the Clearing Balance Band Allowable Carryover 37

• Mechanics of Position Calculation

• Funding Account



### **Position Calculation**

- Position is calculated in daily averages in thousands.
- Gross Position equals Total Maintained less Total Required Reserves.



**Mechanics of Position Calculation Example** 

(1)
 Reserve Requirement
 Plus: Clearing Balance
 Requirement

**Total Required** 

\$1,231



\$1,431

Mechanics of Position Calculation (cont.) Example

(2)
 Usable Vault Cash
 Plus: Account Balances
 Credit As-of Adjustments

\$ 300 1,100 100

**Total Maintained** 

\$1,500

#### Mechanics of Position Calculation (cont.) Example

(3)
 Total Maintained Balances
 Less: Total Required
 Balances

\$1,500



**Gross Position** 



## **Preliminary Position**

#### <u>(\$ in 000s)</u>

Maintenance Period From	09/15/05	09/01/05	08/18/05
Through	09/28/05	09/14/05	08/31/05
<b>Reserve Requirement</b>	3,000	1,231	2,000
<b>Clearing Balance Req.</b>	200	200	200
<b>Total Requirement</b>	3,200	1,431	2,200
Usable Vault Cash	300	300	500
Account Balances Held	2,200	1,100	1,700
For 13 days (09-27-05)			
As-Of Adjustments	500	<u>    100    </u>	0
<b>Total Maintained</b>	3,000	1,500	2,200
Gross Position	-200	<u>69</u>	0
Carryover from Prior Period	32	0	0
Clearing Balance Band	25	25	
Subtotal	-143	44	0
Allowable Carryover	-103	32	0
<b>Offset in Next Period</b>	0	32	0
Net Position	<b>-143</b>	<b>12</b>	0

**Required Balance & Funding Account Weekly Settler (14 days)** 

- Required reserve balance \$2 million on a daily basis.
- Over 14 days, aggregate required reserve balance is \$28 million (\$2 million daily average multiplied by 14 days).

#### Required Balance & Funding Account (Total in thousands)

		<u>Ex.1</u>	<u>Ex.2</u>	<u>Ex. 3</u>
Week 1	Thurs	2,000	0	2,000
	Fri	2,000	0	2,000
	Sat	2,000	0	2,000
	Sun	2,000	0	2,000
	Mon	2,000	0	1,000
	Tues	2,000	0	1,000
	Wed	2,000	0	1,000

#### Required Balance & Funding Account (Total in thousands)

		<u>Ex.1</u>	<u>Ex.2</u>	<b>Ex. 3</b>
Week 2	Thurs	2,000	0	3,000
	Fri	2,000	0	3,000
	Sat	2,000	0	3,000
	Sun	2,000	0	3,000
	Mon	2,000	0	2,000
	Tues	2,000	0	1,000
	Wed	2,000	28,000	2,000
<b>Total Balar</b>	nces Held	28,000	28,000	28,000

#### Deficiency

 Shortfall between the total balance maintained in a direct account or passthrough account and the reserve balance requirement

## **Final Position**

	(in thousands)	
<b>Reserve Requirement</b>		2,000
Clearing Balance Requirement		200
	Total Required	2,200
Usable Vault Cash	500	
Account Balances Held	1,000	
As-Of Adjustments	100	
	<b>Total Maintained</b>	1,600
Gross Position		- 600
<b>Carryover From Prior Period</b>	d	0
<b>Clearing Balance Band</b>		- 25
Subtotal		- 575
Allowable Carryover	-63	
	<b>Offset in Next Period</b>	-63
Net Position		- 512

## **Final Position**

	(in thousands)	
<b>Reserve Requirement</b>		2,000
<b>Clearing Balance Requireme</b>	ent	200
	Total Required	2,200
Usable Vault Cash	500	
Account Balances Held	3,000	
As-Of Adjustments	100	
	Total Maintained	3,600
Gross Position		1,400
<b>Carryover From Prior Perio</b>	od	0
<b>Clearing Balance Band</b>		25
Subtotal		1,375
Allowable Carryover	63	
	<b>Offset in Next Period</b>	63
Net Position		1,312

#### **Types of Positions**

- Reserve Only
- Clearing Balance Requirement Only
- Reserve and Clearing Balance Requirement

#### **Types of Position Reports**

- Preliminary
- Final

#### **Report frequency**

- Preliminary Position Daily
- Final Position
  - Bi-weekly (every other Wednesday for weekly reporters)
  - Weekly (every Wednesday for quarterly reporters and non reporters)

#### **Information provided on a Position Report**

- Direct Account (no respondents)
  - -Maintenance Period
  - -Reserve Requirement
  - -Clearing Balance Requirement
  - -Usable Vault Cash
  - -Account Balances
  - -As-of Adjustments
  - -Total Maintained

#### **Information provided on a Position Report**

- Direct Account (no respondents) cont'd
  - Gross Position
  - Carryover From Prior Period
  - Clearing Balance Band
  - Allowable Carryover
  - Offset in Next Period
  - Net position

- Direct Account with Pass-through respondents
  - Maintenance Period
  - Reserve Requirement
    - \* Own
    - Weekly Respondents
    - Quarterly Respondents
  - Clearing Balance Requirement
  - Total Requirement

- Direct Account with Pass-through respondents
  - Usable Vault Cash
    - ♦ Own
    - Weekly Respondents
    - Quarterly Respondents
  - Account Balances
  - As-of Adjustments
  - Total Maintained

- Direct Account with Pass-through respondents
  - Gross Position
  - Carryover From Prior Period
  - Clearing Balance Band
  - Allowable Carryover
  - Offset in Next Period
  - Net position

#### **Types of Delivery**

- FedMail (E-mail or Fax)
- ReserveCalc (If you have access to ReserveCalc)



## **Tools for Managing Position**

- Carryover
- Required Clearing Balance
- Discount Window
- ReserveCalc (Web-based Application)



### Summary

- Account structure
- How to satisfy reserve/clearing requirement
- Account maintenance
- Position and position reports
- Tools for managing position





#### **REMEMBER**

Always fund Account timely

 Excess = Waste
 Deficient = Penalty



# Deficiencies, Penalties, & Waivers

**Donnovan Surjoto** 



#### **Overview**

#### **Reserve Deficiency vs. Clearing Deficiency**

- Reserve Deficiency Portion of reserve requirement that is not satisfied by vault cash and/or balances held directly at a Reserve Bank or indirectly in a passthrough account.
- Clearing Deficiency Portion of the clearing balance that is not satisfied by balances held directly at a Reserve Bank.

#### **Overview**

#### **Timeline for Finalizing Deficiencies**

September 28 Last day of maintenance period October 26 Maintenance period finalized

November 7 thru November 15 Notification and advice of charges

> November 16 Charge date

#### Example

(**\$ in 000**)

\$8,700 **Reserve Requirement Clearing Balance Requirement Usable Vault Cash Account Balance** 8,500 **As-Of Adjustment Carryover From Prior Period** ()**Clearing Balance Band Allowable Carryover** 

- Allowable Carryover Not to exceed the greater of:
  - 4% of (Required Reserves + Required Clearing Balance) - Clearing Balance Band.
  - \$50,000 Clearing Balance Band

(Example) 4% (\$8,700,000 + 0) - 0 = \$348,000 \$50,000 - 0 = \$50,000

Net Excess / (Deficiency)	
Required Reserve	\$ 8,700
<b>Required Clearing Balance</b>	0
Total Requirement	\$ 8,700
Less:Vault Cash0	
Account Balance 8,500	
As-Of Adjustment 0	8,500
<b>Gross Position [Excess(Deficiency)]</b>	( 200)
Prior Period Carryover	0
Clearing Balance Band	0
Allowable Carryover (200)	
Offset in Next Period	0
<b>Net Excess (Deficiency)</b>	(200)

#### **Required Reserve Penalty**

 Penalty = (Primary Rate + 1%) \* (# Days in Maintenance Period) \* (Deficiency) / (# Days in Year)

#### <u>Example</u>

(5.50% \* 14 \* \$200,000) / 365 = \$422



(\$ in 000) **Reserve Requirement** \$ **Clearing Balance Requirement** 2,500 **Usable Vault Cash Account Balance** 750 **As-Of Adjustment Carryover From Prior Period Clearing Balance Band 50 Allowable Carryover** 

• Clearing Balance Band - Greater of:

- \$25,000 or

- 2% of Required Clearing Balance

Minimum = \$ 25,000 \$2,500,000 \* 2% = \$ 50,000

Allowable Carryover

Allowable carryover is not allowed for reporters with only a clearing balance requirement.

Net Excess	/ (Deficiency)	)	
<b>Required Re</b>	eserve		\$-
<b>Required</b> C	learing Balance		2,500
	Total Require	ement	\$ 2,500
Less: Vaul	t Cash	0	
Acco	unt Balance	750	
As-O	f Adjustment	0	750
	<b>Gross Positio</b>	n [Excess(Deficie	ency)] (1,750)
<b>Prior Period</b>	l Carryover		0
<b>Clearing Ba</b>	lance Band		50
Allowable C	arryover	0	
Offse	et in Next Period	ł	0
	Net Excess (D	Deficiency)	(1,700)

#### Penalty

- Part 1 : Required Clearing Balance \* 20%
   \* # Days in Maintenance Period / # Days in Year
- Part 2 : Net Deficiency (Required Clearing Balance \* 20%) \* # Days in Maintenance Period / # Days in Year

Calculation
2% of Part 1 + 4% of Part 2

## Example (1) 2% \* (\$2,500,000 \* 20%) \* 14/365 = \$ 383 (2) 4% \* (\$1,700,000 - (\$2,500,000 \* 20%)) \* 14/365 = \$ 1,841 Total Penalty \$ 2,224

## Comprehensive Reserve & Clearing Deficiencies

#### Example

(\$ in 000)	
<b>Reserve Requirement</b>	\$ 4,500
<b>Clearing Balance Requirement</b>	500
Usable Vault Cash	900
Account Balance	3,700
As-Of Adjustment	(1,000)
<b>Carryover From Prior Period</b>	75
<b>Clearing Balance Band</b>	25
Allowable Carryover	(175)

## Comprehensive Reserve & Clearing Deficiencies

• Clearing Balance Band - Greater of:

\$25,000 or
2% of Required Clearing Balance

Minimum	=	\$ 25,000
\$500,000 * 2%	=	\$ 10,000

Comprehensive Reserve & Clearing Deficiencies

- Allowable Carryover Not to exceed the greater of:
  - 4% of (Required Reserves + Required Clearing Balance) - Clearing Balance Band.
  - \$50,000 Clearing Balance Band

(Example) 4% (\$4,500,000 + 500,000) - 25,000 = \$175,000 \$50,000 - 25,000 = \$25,000

Net E	xcess / (Deficiency	)	
Requi	red Reserve		\$ 4,500
Requi	red Clearing Balance		500
	Total Requir	ement	\$ 5,000
Less:	Vault Cash	900	
	Account Balance	3,700	
	As-Of Adjustment	(1,000)	3,600
	Gross Positio	n [Excess(Deficie	ency)](1,400)
<b>Prior</b>	Period Carryover		75
Cleari	ng Balance Band		25
Allowa	able Carryover	(175)	
	<b>Offset in Next Perio</b>	d	0
	Net Excess (I	Deficiency)	(1,300)

Allocation of Deficiency

• Clearing Balance Deficiency

Total Deficiency - (Required Reserve - Total Maintained - Clearing Balance Band)

\$1,300,000 - (\$4,500,000 - \$3,600,000 - \$25,000)= \$ 425,000

**Clearing Balance Penalty** 

- Part 1 : (Required Clearing Balance \* 20%)
   (\$500,000 \* 20%) = \$ 100,000
- Part 2 : Clearing Balance Deficiency -(Required Clearing Balance \* 20%) \$425,000 - (\$500,000 \* 20%) = \$325,000

[(2% of Part 1 of Clearing Deficiency) \* # Days in Maintenance Period / # Days in Year] PLUS [(4% of Part 2 of Clearing Deficiency) \* # Days in Maintenance Period / # Days in Year] = Clearing Penalty

 $(\$100,000 \ast 2\%) \ast 14 / 365 = \$ 77$ (\\$325,000 \\*4\%) \\*14 / 365 = 499 Total Clearing Penalty \\$576

• Reserve Deficiency

- Gross Deficiency - Required Clearing Balance Deficiency

1,300,000 - 425,000 = 8875,000

• Required Reserve Penalty

Reserve Deficiency \* (Primary Rate +1%)
\* # Days in Maintenance Period / # Days
in Year = Reserve Penalty

(\$875,000 \* 5.50%) \* 14 / 365 = \$1,846

• Total Penalty

Clearing Penalty=\$576Required Reserve Penalty=1,846Total Penalty\$2,422

#### Waivers

• "A" - Waiver

Penalty \$25 or less - May be waived and the institution may be required to explain the deficiency.

• "C" - Waiver

Penalty > \$25 and < or equal to 5% of daily average requirement - May be waived once every 2 years.

#### **Summary**

#### **Key Points**

- Vault cash cannot be used to satisfy Required Clearing Balance.
- Reserve balances are used to satisfy Required Reserves before Required Clearing Balance.
- A deficiency cannot be carried over to a subsequent deficient period.
- No Allowable Carryover for institutions with only a clearing balance.
- Certain penalties <u>MAY</u> be waived.

### **Reserve Contacts & References**

#### **Additional References**

The Account Management Guide, the Reserve Maintenance Manual, and Operating Circulars can be referenced at www.frbservices.org.

An online guide to regulatory and financial reporting and reserves information can be found at www.reportingandreserves.org


#### **Discount Window Hotline: (800) 226-5619**

#### **Federal Reserve Bank of New York Contacts**

Ben Annoscia	212-720-8920	Anthony LaRocca	212-720-8414
Eartha Collins	212-720-5993	Linda Mason	212-720-5799
Dorinda Chisholm	212-720-8413	Brian Osterhus	212-720-8023
Claudette Knight	212-720-5798	Cheryl Rasmussen	212-720-5460



#### **Claudette Knight**



## **ReserveCalc Features**

**Reserve Maintenance Information** 

- Balance Calculator
- Position
- Account Balances
- As-of Adjustments
- Requirement
- Reservable Liabilities
- Position History

Print Report Useful links

## **ReserveCalc**



Select Date and Reserve Report

04/28/2004 🝷

- Balance Calculator
- Position
- Account Balances
- As-of Adjustments
- Requirement
- Reservable Liabilities
- Q Position History

A Print Report

Useful Links

R&R Reporting & Reserves

Account Mgmt. Info.

We'll start out with the Balance Calculator. For most users, this is the first report that you'll see.

The Balance Calculator provides a summary of the current maintenance period including Total Balance Requirement, Carry-Over from the Prior Period, Account Balances to date and As-of Adjustments.

BALANCE CALCULATOR	MAI	MAINTENANCE PERIOD 05/26/2004 Correspondent: No			
Maintenance Period Status: Prelimin	ary	Merger Su	rvivor: No		
	Aggregate	÷Days	Average		
Total Balance Requirement	<u>2,450</u>	( ÷ 7 )	350		
Carry-Over from Prior Period	0	( ÷ 7 )	0		
Total Balances to be Held	2,450				
FRB Actual Balances (4 Days)	<u>1,467</u>	(÷4)	367		
User Estimated Balances (0 Days)	0				
FRB Actual As-of Adjustments	<u>0</u>	( ÷ 7 )	0		
User Estimated As-of Adjustments	0	22 22	-		
Total Balances Held (includes Estimates)	1,467				
Additional amount to be held for remaining 3 days	983	(÷3)	328		

The Balance Calculator helps you calculate the balance you need to hold to achieve a zero net position.

It updates automatically each day and provides the Target Balance to be held for the remaining days in the maintenance period.

MAI	MAINTENANCE PERIO 05/26/2004 Correspondent: No		
Y	Merger Su		
Aggregate	÷Days	Average	
<u>2,450</u>	( ÷ 7 )	350	
0	(÷7)	C	
2,450			
<u>1,467</u>	(÷4)	367	
0			
<u>0</u>	( ÷ 7 )	0	
0			
1,467			
	⊻ Aggregate 2,450 0 2,450 0 2,450 0 0 0 0 0	05, Correspo Merger Su Aggregate ÷ Days 2,450 (÷7) 0 (÷7) 2,450 1,467 (÷4) 0 0 (÷7) 0 0	

It also indicates the range of average daily balances that can produce a zero position.

BALANCE CALCULATOR	MAINTENANCE PERIC 05/26/200		
	Aggregate	÷ Days	Average
<u>Additional amount to be held</u> for remaining 3 days	983	(÷3)	328
A Zero Position Can Be Achieved Anywhere Between:			
Lowest Balance			
(Average Carry-Over to next period =	= 0)      808	(÷3)	269
Highest Useful Balance			
(Average Carry-Over to next period =	= 0) 1,158	(÷3)	386

The Balance Calculator is interactive as well. It allows you to estimate future balances or as-of adjustments, and then recalculate the Target Balance.

Click the Balance Calculator button to estimate your account balances.

BALANCE CALCULATOR	05/26/20		
Agg	gregate	÷ Days	Average
Additional amount to be held for remaining 3 days	983	(÷3)	328
A Zero Position Can Be Achieved Anywhere Between:			
Lowest Balance			
(Average Carry-Over to next period = 0)	808	( ÷ 3 )	269
Highest Useful Balance			
(Average Carry-Over to next period = 0)	1,158	(÷3)	386
Balance Calcu	lator		

MAINTENANCE PERIOD



Enter estimated balances and estimated as-of adjustments in dollars and cents.

For holidays, estimated balances entered by the user, should be identical to the balance for the previous day.

ReserveCalc automatically uses Friday's estimated balance for the following Saturday and Sunday.

**BALANCE CALCULATOR -**

DETAIL

Let's assume you want to know what your Target Balance should be for the remaining days in the maintenance period, if you close with \$250,000.00 in your account on Monday night.

Enter your estimated balance, then click the Calculate button.

Enter vour Ac	count Balance es	timates (in dollars)
Thursday	05/20/2004	398,876.30
Friday	05/21/2004	356,197.36
Saturday	05/22/2004	356,197.36
Sunday	05/23/2004	356,197.36
Monday	05/24/2004	250000.00
Tuesday	05/25/2004	
Wednesday	05/26/2004	
Current FRB A	s-of Adjustment	s (in thousands):

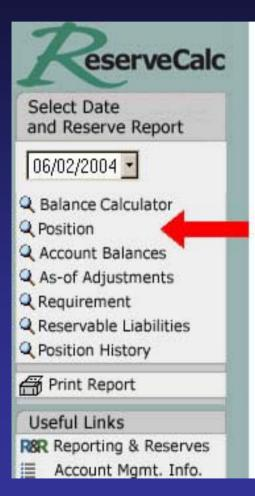
Calculate

Current FRB As-of Adjustments (in thousands): Enter your aggregate As-of Adjustment estimate (in dollars)...



MAINTENANCE PERIOD 05/26/2004

	BALANCE CALCULATOR - YOUR ESTIMATES	PEI	RIOD 05/	26/2004
		Aggregate	÷ Days	Average
The estimated	Total Balance Requirement	2,450	(÷7)	350
balance is now	Carry-Over from Prior Period	0	(÷7)	0
included in the	Total Balances to be Held	2,450		
calculation, and a	FRB Actual Balances (4 Days)	1,467	(÷4)	367
new Target Balance and	User Estimated Balances (1 Days)	250	]	101 001 602
Range are	FRB Actual As-of Adjustments	0	(÷7)	0
provided for the	User Estimated As-of Adjustments	0		
remaining 2 days of	Total Balances Held (includes Estimates)	1,717		
the maintenance period.	Additional amount to be held for remaining 2 days	733	(÷2)	367
	A Zero Position Can Be Achieved Anywhere Between:			
	Lowest Balance			-
	(Average Carry-Over to next period = 0)	558	(÷2)	279
	Highest Useful Balance			
	(Average Carry-Over to next period = 0)	908	(÷2)	454



Next, let's view the Preliminary Position report for this maintenance period by clicking the Position link.

#### **POSITION - PRELIMINARY DIRECT**

#### MAINTENANCE PERIOD 06/02/2004

This is the Preliminary Position Report. It shows your position for the current and prior two maintenance periods.

	Point in Ti	me: Now	~
Maintenance Period End Dates	06/02/2004	05/26/2004	05/19/2004
Reserve Requirement	<u>237</u>	<u>237</u>	<u>237</u>
Clearing Balance Requirement	350	350	350
Total Requirement	587	587	587
Usable Vault Cash	237	237	237
Account Balances	818	443	<u>378</u>
As-of Adjustments	<u>0</u>	<u>0</u>	0
Total Maintained	1,055	680	615
Gross Position	468	93	28
Carry-Over from Prior Period	0	0	0
Clearing Balance Allowance	25	25	25
Subtotal	443	68	3
Allowable Carry-Over to Next Period	0	0	0
Carry-Over Offset in Next Period	0	0	0
Net Position	443	68	3

# **Preliminary Position Report**

New Feature:	POSITION - PRELIMINARY DIRECT		MAINTENAN 06	CE PERIOD /02/2004
The default		Point in Time:	Now	~
"Point In Time"	Maintenance Period End Dates	06/02/2004 05	Now	ŀ
for Position			05/28/2004 End	of Day
roporte ie	Reserve Requirement	<u>237</u>	237	237
"Now " showing	Clearing Balance Requirement	350	350	350
you the most	Total Requirement	587	587	587
up-to-date	Usable Vault Cash	237	237	237
information	Account Balances	818	443	378
available. To	As-of Adjustments	<u>0</u>	<u>0</u>	<u>0</u>
view a report	Total Maintained	1,055	680	615
generated at a	Gross Position	468	93	28
point in time in	Carry-Over from Prior Period	0	0	0
the past select	Clearing Balance Allowance	25	25	25
a date from the	Subtotal	443	68	3
pulldown menu.	Allowable Carry-Over to Next Period	0	0	0
pandotti incita	Carry-Over Offset in Next Period	0	0	0
	Net Position	443	68	3

# **Preliminary Position Report**

$\square$	POSITION - PRELIMINARY DIRECT		MAINTE	NANCE PERIOD 06/02/2004
New Feature:		Point in Time:	05/28/2004	End of Day 🔽
This is the	Maintenance Period End Dates	06/02/2004 0	5/26/2004	05/19/2004
Point In Time				
Position report	Reserve Requirement	237	237	237
selected. Net	Clearing Balance Requirement	350	350	350
position is	Total Requirement	587	587	587
based on	Usable Vault Cash	237	237	237
account	Account Balances	900	443	378
balances and	As-of Adjustments	0	0	0
as-of	Total Maintained	1,137	680	615
adjustments,	Gross Position	550	93	28
at the end of	Carry-Over from Prior Period	0	0	0
the day on	Clearing Balance Allowance	25	25	25
05/28/2004.	Subtotal	525	68	3
	Allowable Carry-Over to Next Period	0	0	0
	Carry-Over Offset in Next Period	0	0	0
	Net Position	525	68	3

# **Preliminary Position Report**

To see detail on your daily account balances, click on Account Balances in the menu selection items, or on the dollar amount in the report.

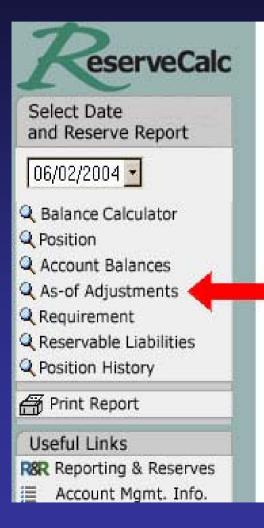
POSITION - PRELIMINARY DIRECT	MAINTENANCE PERIOD 06/02/2004			
Maintenance Period End Dates	06/02/2004	05/26/2004	05/19/2004	
Reserve Requirement	<u>237</u>	<u>237</u>	<u>237</u>	
Clearing Balance Requirement	350	350	350	
Total Requirement	587	587	587	
Usable Vault Cash	237	237	237	
Account Balances	900	443	428	
As-of Adjustments	<u></u>	<u>0</u>	<u>0</u>	
Total Maintained 🛛 🥣	1,137	680	665	
Gross Position	550	93	78	
Carry-Over from Prior Period	0	0	0	
Clearing Balance Allowance	25	25	25	
Subtotal	525	68	53	
Allowable Carry-Over to Next Period	0	0	0	
Carry-Over Offset in Next Period	0	0	0	
Net Position	525	68	53	

## **Account Balances**

The Account Balances report shows your account balances for each day during the maintenance period.

ACCOUNT BALANCES MAINTENANCE PERIOD 06/02/2		
Average Accour Total Account B	nt Balances (in thousands) alances	900 4,500,281.64
Thursday	05/27/2004	469,766.40
Friday	05/28/2004	1,007,628.81
Saturday	05/29/2004	1,007,628.81
Sunday	05/30/2004	1,007,628.81
Monday	05/31/2004	1,007,628.81
Tuesday	06/01/2004	0.00
Wednesday	06/02/2004	0.00

## **ReserveCalc**



To see information on your as-of adjustments, click this link in the menu.

### As-Of Adjustments Summary Report

The As-Of Adjustments -Summary report shows your as-of adjustments for each day during the maintenance period. It also shows as-of adjustments applied before and after the period.

For a list of all as-of adustments click on the total.

Average As-of Ad Total As-of Adjus	djustments (in thousands) stments	-10,327 -144,575,822.82
Thursday	05/20/2004	0.00
Friday	05/21/2004	-149,501,500.00
Saturday	05/22/2004	0.00
Sunday	05/23/2004	0.00
Monday	05/24/2004	8,332,333.33
Tuesday	05/25/2004	0.00
Wednesday	05/26/2004	0.00
	e Before this Maintenance Perio e After this Maintenance Period	

## **As-Of Adjustments Detail**

NEW FEATURE:	
--------------	--

For detailed information on an individual as-of adjustment, click on the link.

AS-OF ADJUST	MENTS	MAINTE	NANCE PERIOD 05/26/2004	
Date Entered	Date Approved	Date Applied	Amount Entered	Amount Applied
05/28/2004	05/28/2004	05/28/2004	50,000.00	25,000.00
05/24/2004	05/24/2004	05/24/2004	10,000,000.00	5,000,000.00
05/24/2004	05/24/2004	05/24/2004	10,000,000.00	3,333,333.33
05/24/2004	05/24/2004	05/24/2004	-1,000.00	-1,000.00
05/21/2004	05/21/2004	05/21/2004	-49,500,000.00	-49,500,000.00
05/21/2004	05/21/2004	05/21/2004	-50,000,000.00	-50,000,000.00
05/21/2004	05/21/2004	05/21/2004	-50,000,000.00	-50,000,000.00
05/21/2004	05/21/2004	05/21/2004	-500.00	-500.00
05/21/2004	05/21/2004	05/21/2004	-1,000.00	-1,000.00
04/30/2004	04/30/2004	04/30/2004	-55,030.00	-275,150.00
04/30/2004	04/30/2004	04/30/2004	-450,929.45	-3,156,506.15

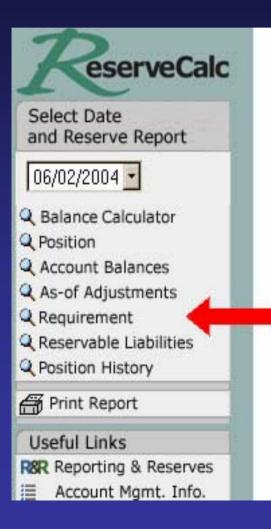
## As-Of Adjustments Detail

#### NEW FEATURE:

Detailed information for an individual as-of adjustment includes items such as the reason code and a description.

10110	TING TRANS	i de la companya de l		
riginati	ing ABA 122	999999		
	g FRB 122 hate ABA	-Los Angeles		
From To	04/19/2004		CCWU Batch	6101 20003
Days	7		Trancode	15298
Entr	y Amount	Aggregate Amount	Reason Float	DI Error (3) Float
-	450,929.45	-3,156,506.15		
I I	escription			
	O ADJUST FO 4/13/04.	R YOUR CASH LE	TTER CREDITE	D TWICE ON

## **ReserveCalc**

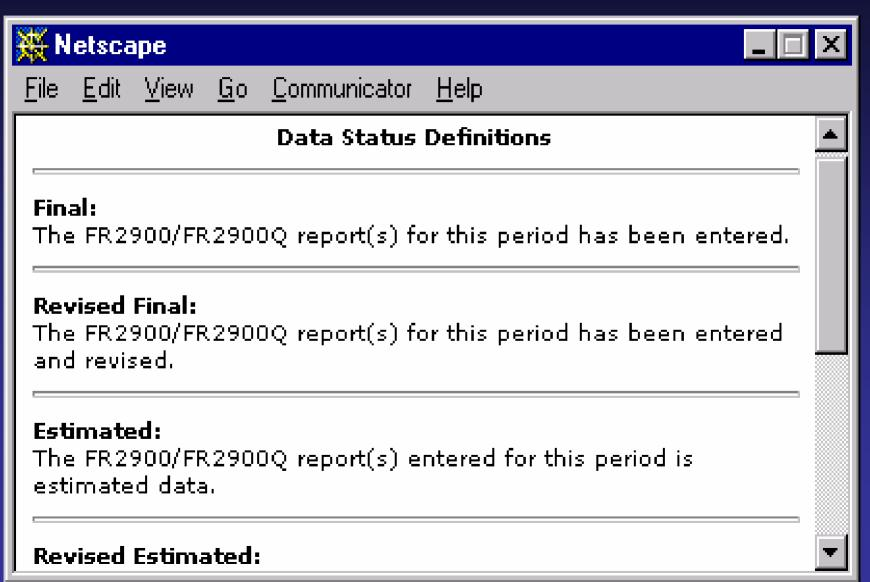


Next, let's request a Requirement Report by clicking here.

# **Requirement Report**

	REQUIREMENT	MAINTEN	ANCE PERI	OD 05/26/2004
$\bigcap$		Point in Time:	Now	-
The Requirement				
report shows your Net Total Reserve	Deposit Data Status: Revised Final	Daily Average Deposits	Percent Applied	Daily Average Requirement
Requirement, Reserves to be Maintained and	Reservable Liabilities From: 04/13/	2004 - 04/26/2004		
Total Balance to	Exempt	6,600		
be Maintained	Up to 38,800	38,800	3	1,164
with the FRB.	Over 38,800	92,303	10	9,230
with the fireb.	Gross Reserve Requirement			10,394
	Less Tranche Loss Adjustment			0
	Net Total Reserve Requirement			10,394
	Reported Vault Cash	3,796		
	Less Usable Vault Cash			3,796
	Reserves to be Maintained			6,598
	Clearing Balance Requirement			150
$\sim$	Total Balance to be Maintained	with the FRB San Fran	cisco	6,748

### ...and a glossary pops up .



# **Requirement Report**

	REQUIREMENT	MAINTEN	ANCE PERIOD O	5/26/2004
New Feature:		Point in Time:	Now Now	-
The default "Point In Time" for Requirement	<u>Deposit Data Status:</u> Revised Final	Daily Average Deposits	05/24/2004 End 05/04/2004 End	
reports is "Now,"	Reservable Liabilities From: 04/13/	2004 - 04/26/2004		
showing you the	Net Transaction Accounts			
most up-to-date	Exempt	6,600		
information	Up to 38,800	38,800	3	1,164
available. To	Over 38,800	92,303	10	9,230
view a report	Gross Reserve Requirement			10,394
generated at a	Less Tranche Loss Adjustment			0
point in time in	Net Total Reserve Requirement			10,394
the past, select a	Reported Vault Cash	3,796		
date from the	Less Usable Vault Cash			3,796
	Reserves to be Maintained			6,598
pulldown menu.	Clearing Balance Requirement			150
	Total Balance to be Maintained	with the FRB San Fran	cisco	6,748

# **Requirement Report**

	REQUIREMENT	MAINTEN	ANCE PERI	OD 05/26/2004
$\square$		Point in Time:	Now	-
To see detail on				
the Reservable Liabilities associated with	<u>Deposit Data Status:</u> Revised Final	Daily Average Deposits	Percent Applied	Daily Average Requirement
this Requirement	Reservable Liabilities From: 04/13/3	2004 - 04/26/2004		
	Net Transaction Accounts			
	Exempt 🥢	6,600		
	Up to 38,800	38,800	3	1,164
	Over 38,800	92,303	10	9,230
	Gross Reserve Requirement			10,394
	Less Tranche Loss Adjustment			0
	Net Total Reserve Requirement			10,394
	Reported Vault Cash	3,796		
	Less Usable Vault Cash			3,796
	Reserves to be Maintained			6,598
	Clearing Balance Requirement			150
	Total Balance to be Maintained	with the FRB San Fran	cisco	6,748

## **Reservable Liabilities**

	RESERVABLE LIABILITIES	MAINTENANCE PERIOD 05/26/2004			
	Report	Aggregate Amour	nts for Computation Period		
	Item	04/19/2004	04/26/2004		
The Reservable Liabilities report	Deposits				
	A.1.a	0	0		
	A.1.b	487	217		
shows data from	A.1.c	749,170	761,841		
your FR2900	A.2	289,270	286,725		
report that were	B.1	9,371	0		
used to calculate	B.2	69,490	81,007		
your reserve	E.1	26,630	26,507		
requirement.	F.2	0	0		
18.	AA1	0	0		
	AA2	0	0		
	Eurocurrency				
	Foreign Borrowing	0	0		
	Liabilities To Own	0	0		
	Claims On Own	0	0		
	Total Assets	0	0		
	Assets Acquired	0	0		
	Credit Extended	0	0		

## ...and a glossary pops up.

💥 Ne	etsca	ре				
<u>F</u> ile	<u>E</u> dit	⊻iew	<u>G</u> o	<u>Communicator</u>	<u>H</u> elp	
		Res	serva	able Liabilities	Report Item Names	<b>_</b>
A1A Due	-	eposit	ory I	nstitutions.		
A1B Of U	-	ìovern	ment	t,		_
<b>A1C</b> Othe	-	mand	•			_
				OW Accounts/3 Fransfers,	Share Drafts, and Telephone	•

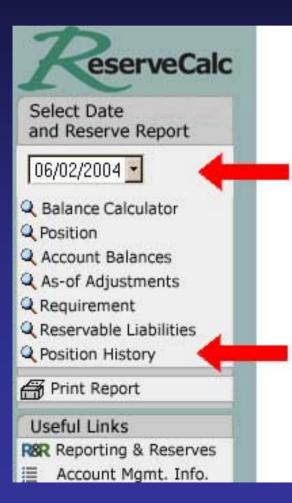
### Correspondent And Pass-Through Requirement

	CORRESPONDENT AND PASS-THI REQUIREMENT	ROUGH MAINTENA	NCE PERI	OD 05/26/2004
New Feature: For	Deposit Data Status: Final	Daily Average Deposits	Percent Applied	Daily Average Requirement
correspondents the requirement	Reservable Liabilities From: <u>04/22/</u>			
report shows	Net Transaction Accounts Exempt	6,600		
your own required	Up to 38,800	38,800	3	1,164
	Over 38,800 Gross Reserve Requirement	229,585	10	22,959 24,123
balance and that of your	Less Tranche Loss Adjustment			0
respondents.	Net Total Reserve Requirement Reported Vault Cash	38,541		24,123
	Less Usable Vault Cash	00,012		24,123
	Reserves to be Maintained Clearing Balance Requirement			0 15,000
	Own Balance to be Maintained with FRB San Francisco			15,000
	1 of 1 Weekly Respondents - Reserves to be Maintained			<u>inal 0</u>
	3 of 3 Quarterly Respondents - Reserves 1			<u>Final 454</u>
	Own and Respondent Balance to be M	iaintained with FKB San Franci	SCO	<u>inal</u> 15,454

### Correspondent And Pass-Through Requirement

	WEEKLY RESPONDENTS					
			Net Reserve	Usable	Required	<u>Deposit</u> Data
New Feature:	ABA Name		Requirement	Vault Cash	Balance	<u>Status</u>
This the lower part of the	124999999			Reserve auirement		Final
Requirement report for a	QUARTERLY RESPONDENTS					
correspondent. It provides requirement information for	ABA / Name	Quarterly MP Ending	Net Reserve Requirement	Usable Vault Cash	Average Required Balance	<u>Deposit</u> <u>Data</u> <u>Status</u>
each respondent.	124199999	05/19/200 05/26/200	)4 RR Met by Vi )4 RR Met by Vi			Final
	124300999	05/19/200 05/26/200	14 722	495 495	227	Final
	124399999	05/19/200	14	Reserve uirement	23-58	

## **ReserveCalc**



Next, let's explore Position History. To request the Position History starting from 12/23/2003, select this date from the pulldown menu and click on the Position History link.

## **Position History**

The Position History report shows your position for each maintenance period. Let's drill down to find out more detail on this deficiency on 03/31/2004.

Click on the link to retrieve the Position report.

POSITION HISTORY					MAINTENANCE PERIOD 12/24/2003			
Maintenance Period End Date	Final Position	<u>Clearing</u> <u>Balance</u> Deficiency ( <u>Charge</u>	And a second	Total				
06/09/2004	1,092*	N/A	N/A	N/A				
05/26/2004	<u>0</u> *	N/A	N/A	N/A				
05/12/2004	<u>0</u> *	N/A	N/A	N/A				
04/28/2004	0	0.00	0.00	0.00				
04/14/2004	<u>0</u>	0.00	0.00	0.00				
03/31/2004	-77	95.12	0.00	95.12	Charged 05/19/2004			
03/17/2004	<u>0</u>	0.00	0.00	0.00				
03/03/2004	<u>0</u>	0.00	0.00	0.00				
02/18/2004	<u>0</u>	0.00	0.00	0.00				
02/04/2004	338	0.00	0.00	0.00				
01/21/2004	<u>0</u>	0.00	0.00	0.00				
01/07/2004	140	0.00	0.00	0.00				
12/24/2003	<u>0</u>	0.00	0.00	0.00				

# **Final Position Report**

The Final Position Report shows detailed position information including Total Requirement, Total Maintained, Gross Position and Net Position.

POSITION - FINAL DIRECT	MAINTENANCE PERIOD 03/31/2004		
Reserve Requirement	706		
Clearing Balance Requirement	150		
Total Requirement	856		
Usable Vault Cash	235		
Account Balances	494		
As-of Adjustments	<u>0</u>		
Total Maintained	729		
Gross Position	-127		
Carry-Over from Prior Period	0		
Clearing Balance Allowance	-25		
Subtotal	-102		
Allowable Carry-Over to Next Period	-25		
Carry-Over Offset in Next Period	-25		
Net Position	-77		

#### The following deficiency charge was assessed on 05/19/2004:

Clearing	Balance	Deficiency	Charge	Calculated @	2.0%	23.01
Clearing	Balance	Deficiency	Charge	Calculated @	4.0%	72.11

#### **Key Points**

- Access ReserveCalc anytime for report information
- View reserve requirement on-line (no need to wait for scheduled reports)
- Use the Balance Calculator to calculate target balances
- Drill down for information
- Point and click for information
- Includes on-line Help Features (explains terminology and calculations)

#### **For More Information**

Visit ReserveCalc on the Reporting and Reserves Website at: <u>www.reportingandreserves.org</u>

For more information on an existing EUAC, or how to designate a EUAC at your institution, please contact the Customer Contact Center (CCC) at (816) 881-2698. You can send your completed subscriber forms via fax to (800) 485-6089, or email to **kc.csc@kc.frb.org**. The original EUAC form should be sent via mail to:

Customer Contact Center P.O. Box 219416 Kansas City, MO 64121-9416

Questions regarding ReserveCalc? Contact Eartha Collins, District Coordinator, at: (212) 720-5993